

SPRING 2025 INTERNATIONAL FOOTWEAR

Sta Ct



# **FOOTWEAR WARM**



Omni-Heat<sup>™</sup> Infinity The Gold Standard in Warmth



Omni-Heat<sup>™</sup> Reflective Thermal Reflective Warmth

# FOOTWEAR DRY



OutDry<sup>™</sup> (Footwear and Gloves) Absolute Waterproof Construction



**Omni-Tech**<sup>™</sup> Waterproof. Breathable. Guaranteed.

# **FOOTWEAR PROTECTION**



Advanced Water and Stain Guard

Omni-Shield<sup>™</sup> Blood 'N Guts

Omni-Shield<sup>™</sup> Water and Stain Repellent

# FOOTWEAR CUSHIONING



**Omni-Max**<sup>™</sup> Adaptive Cushioning & Traction System



TECH

TĘĘ

Lighter, Faster Cushioning

Techlite+<sup>™</sup>

Techlite<sup>™</sup> Plush Cushioning Elevated

Techlite<sup>™</sup> Live Eco-Friendly Lightweight Cushioning

**Techlite**<sup>™</sup> Lightweight Cushioning

# FOOTWEAR TRACTION

GRIPICE Omni-Grip<sup>™</sup> Ice Exceptional Traction For Extreme Cold

ADAPT**TRAX** 

Adapt Trax<sup>™</sup> Better Grip, Better Traction



Omni-Grip<sup>™</sup> Live Eco-Friendly All-Terrain Traction



**Omni-Grip<sup>™</sup> LT** Lightweight Flexible Traction



Omni-Grip<sup>™</sup> All-Terrain Traction



SPRING 2025 INTERNATIONAL FOOTWEAR

WOMEN'S MODERN HIKE	2
WOMEN'S TECHNICAL HIKE	4
WOMEN'S CLASSIC HIKE	7
WOMEN'S TRAIL RUN	10
WOMEN'S OUTDOOR LIFE	12
WOMEN'S PFG	16
MEN'S MODERN HIKE	17
MEN'S TECHNICAL HIKE	19
MEN'S CLASSIC HIKE	22
MEN'S TRAIL RUN	25
MEN'S OUTDOOR LIFE	27
MEN'S PFG	33
YOUTH	35
GENERAL INFORMATION	38









2



010 • BLACK, SHARK C/O

033 • TI GREY STEEL, TEAL C/O

# KONOS<sup>™</sup> TRS OUTDRY<sup>™</sup> MID

Inspired by the shape of a pinecone, Konos is the ultimate shoe for your outdoor exploration. An engineered Omni-Max<sup>™</sup> underfoot system delivers superior comfort and traction to tackle any terrain while providing stability to keep you progressing.

### UPPER

Technical mesh upper with no-sew overlays for added durability and support.

NAVIC FIT SYSTEM<sup>™</sup> delivers a natural midfoot lock down.

OutDry<sup>™</sup> waterproof breathable construction.

2103771 Women's 5 - 11, 12

KONOS<sup>™</sup> TRS OUTDRY<sup>™</sup>

added durability and support.

2101081 Women's 5 - 11, 12

while providing stability to keep you progressing.

Technical mesh upper with no-sew overlays for

NAVIC FIT SYSTEM<sup>™</sup> delivers a natural midfoot

OutDry™ waterproof breathable construction.

### MIDSOLE

Omni-Max<sup>™</sup> Plus system: An engineered TECHLITE+™ midsole cradles the heel for optimal balance while the deflection domes in the forefoot and heel absorb impact, working together to reduce stress on the foot.

Deep flex grooves in the forefoot offer enhanced motion allowing for a more efficient stride.

### OUTSOLE

**TECHLITE<sup>+</sup>** 

ADAPT TRAX<sup>™</sup> outsole provides exceptional traction in wet and dry conditions.

NAVICFIT

10.5 oz. / 298 g

**Vidtio** 

ADAPT**TRAX** 

012 • BLACK, SHARK

UPPER

lock down.



ομη-μαχ

101 • WHITE, CUMULUS GREY



### Inspired by the shape of a pinecone, Konos is the MIDSOLE ultimate shoe for your outdoor exploration. An engineered Omni-Max™ underfoot system delivers superior comfort and traction to tackle any terrain

Omni-Max<sup>™</sup> Plus system: An engineered TECHLITE+<sup>™</sup> midsole cradles the heel for optimal balance while the deflection domes in the forefoot and heel absorb impact, working together to reduce stress on the foot.

Deep flex grooves in the forefoot offer enhanced motion allowing for a more efficient stride.

### OUTSOLE

ADAPT TRAX<sup>™</sup> outsole provides exceptional traction in wet and dry conditions.

9.5 oz. / 269 g

NAVICFIT ADAPT**TRAX** 

# OMNI-MAX *TECHLITE*<sup>+</sup>





**096** • SOFT TAUPE, SEA SALT

# KONOS<sup>™</sup> TRS

Inspired by the shape of a pinecone Omni-Max is the ultimate shoe for your outdoor exploration. An engineered underfoot system delivers superior comfort and traction to tackle any terrain while providing stability to have used and experiment. providing stability to keep you progressing. Omni-Max is for those who are ready to take on the trail.

### UPPER

Technical mesh upper with no-sew overlays for added durability and support. NAVIC FIT SYSTEM<sup>™</sup> delivers a natural midfoot lock down.

2081121 Women's 5 - 11, 12

### MIDSOLE

Omni-Max<sup>™</sup> Plus system: An engineered TECHLITE+<sup>™</sup> midsole cradles the heel for optimal balance while the deflection domes in the forefoot and heel absorb impact, working together to reduce stress on the foot

Deep flex grooves in the forefoot offer enhanced motion allowing for a more efficient stride.

### OUTSOLE

ADAPT TRAX<sup>™</sup> outsole provides exceptional traction in wet and dry conditions.

7.5 oz. / 212 g





005 • + KETTLE, CLOUD GREY C/O

### **NOVO TRAIL**<sup>™</sup>

Inspired by the shape of a pinecone, Omni-Max is the ultimate shoe for your outdoor exploration. An engineered underfoot system delivers superior comfort and traction you need to tackle any terrain while providing stability to keep you moving. A women specific upper crafted for her biomechanics.

036 • + MONUMENT, DARK FUCHSIA C/O

### UPPER

Gender Specific Comfort Zones: Tongue Lace Pillow, Heel Foam Engineering and Met Flex Window

Breathable multi-mesh materials with synthetic overlays for added protection.

2062881 Women's 5 - 11, 12 2062882 Wides 5 - 11, 12

Met Flex window delivers improved comfort. Omni-SHIELD<sup>™</sup> water and stain resistant treatment.

### MIDSOLE

Omni-Max<sup>™</sup> system: Using a TECHLITE<sup>™</sup> midsole, a specially designed heel and midfoot aids in creating a stable platform.

Deflection domes in the forefoot and heel reduce load impact for better comfort and rebound. Flex grooves in the forefoot provide flexibility and better push off.

### OUTSOLE

Omni-GRIP<sup>™</sup> non-marking traction rubber.

ΟΜΝΙ-ΜΑΧ

8.3 oz. / 235 g

TECHLITE







063 • + GREY ICE, COSMOS

010 • + BLACK, SALMON ROSE C/O

### VERTISOL TRAIL<sup>™</sup>

Inspired by the shape of a pinecone Omni-Max is the ultimate shoe for your outdoor exploration. An engineered underfoot system delivers superior comfort and traction to tackle any terrain while providing stability to keep you progressing. Omni-Max is for those who are ready to take on the trail.

### UPPER

Mesh upper with synthetic overlays for added durability and support.

2077371 Women's 5 - 11, 12 2077372 Wides 5 - 11, 12



Omni-Max<sup>™</sup> system: Using a TECHLITE<sup>™</sup> midsole, a specially designed heel and midfoot aids in creating a stable platform.

Deflection domes in the forefoot and heel reduce load impact for better comfort and rebound. Flex grooves in the forefoot provide flexibility and better push off.

### OUTSOLE

Omni-GRIP<sup>™</sup> non-marking traction rubber.

8.2 oz. / 232 g



### TECHLITE PLUSH NAVICFIT





012 • BLACK, AFRICAN VIOLET

278 • DARK STONE, DARK FUCHSIA C/O

# FACET<sup>™</sup> 75 MID OUTDRY<sup>™</sup>

Trail escapes and hiking adventures await. We have you covered with a modern hiker delivering elevated comfort, protection and versatility.

### UPPER

Durable mesh with no sew overlays and TPU Midfoot support for extra protection. OutDry<sup>™</sup> waterproof, breathable construction. NAVIC FIT SYSTEM<sup>™</sup> delivers a natural midfoot lock down.

2100111 Women's 5 - 11, 12

TECHLITE<sup>™</sup> PLUSH is our Pinnacle max cushioning experience with a signature design. Delivers the smoothest transition and greater durability than any foam we have ever created. TPU Heel Clip for added Stability.

### OUTSOLE

ADAPT TRAX<sup>™</sup> outsole provides exceptional traction in wet and dry conditions. Hike Specific Traction with 5mm Lug Heights.

12.6 oz. / 358.2 g













063 • GREY ICE, BERRY PATCH C/O

# FACET<sup>™</sup> 75 OUTDRY<sup>™</sup>

Trail escapes and hiking adventures await. We have you covered with a modern hiker delivering elevated comfort, protection and versatility.

### UPPER

Durable mesh with no sew overlays and TPU Midfoot support for extra protection. OutDry<sup>™</sup> waterproof, breathable construction. NAVIC FIT SYSTEM<sup>™</sup> delivers a natural midfoot lock down.

2100121 Women's 5 - 11, 12

### MIDSOLE

TECHLITE<sup>™</sup> PLUSH is our Pinnacle max cushioning experience with a signature design. Delivers the smoothest transition and greater durability than any foam we have ever created. TPU Heel Clip for added Stability.

### OUTSOLE

ADAPT TRAX<sup>™</sup> outsole provides exceptional traction in wet and dry conditions. Hike Specific Traction with 5mm Lug Heights.

12.3 oz. / 348 g

4

F

# **S25** WOMEN'S TECHNICAL HIKE



cushioning, comfort, and visual protection. Improved traction via new adapt trax lug evolution.

### UPPER

Mixed modern materials deliver a lightweight protective upper NAVIC FIT SYSTEM<sup>™</sup> delivers a natural midfoot

### lock down.

No sew toe cap and heel cradle for added stability.

### MIDSOLE

Omni-Max<sup>™</sup> Plus system: An engineered TECHLITE+™ midsole cradles the heel for optimal balance while the deflection domes in the forefoot and heel absorb impact, working together to reduce stress on the foot.

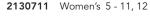
Deep flex grooves in the forefoot offer enhanced motion allowing for a more efficient stride. Molded TECHLITE™ Eco insole using 20% recycled content for long lasting support, cushioning and performance.

### OUTSOLE

ADAPT TRAX<sup>™</sup> outsole provides exceptional traction in wet and dry conditions.

10.3 oz. / 292 g





### OMNI-MAX TECHLITE<sup>+</sup> NAVIC FIT ADAPT**TRAX**



063 • GREY ICE, WHITE

# **ESCAPE THRIVE<sup>™</sup> TITANIUM<sup>™</sup>**

A disruptive modern hiker delivering Max cushioning, comfort, and visual protection. Improved traction via new Adapt Trax lug evolution.

### UPPER

Modern materials deliver a deconstructed lightweight upper with no sew engineered stability. NAVIC FIT SYSTEM<sup>™</sup> delivers a natural midfoot lock down

2130731 Women's 5 - 11 12

### MIDSOLE

Omni-Max<sup>™</sup> Plus system: An engineered TECHLITE+<sup>™</sup> midsole cradles the heel for optimal balance while the deflection domes in the forefoot and heel absorb impact, working together to reduce stress on the foot.

Deep flex grooves in the forefoot offer enhanced motion allowing for a more efficient stride. Molded TECHLITE<sup>™</sup> Eco insole using 20% recycled content for long lasting support, cushioning and performance.

### OUTSOLE

ADAPT TRAX<sup>™</sup> outsole provides exceptional traction in wet and dry conditions.

9.7 oz. / 274 g













033 • TI GREY STEEL, FIG C/O

# GEOTERRA<sup>™</sup> OUTDRY<sup>™</sup>

Unleash your spirit of adventure and conquer the great outdoors with the Geoterra. Engineered to withstand the harshest terrains and providing unparalleled durability, comfort and performance, these boots are your steadfast companions on every adventure.

### UPPER

010 • BLACK, TEAL C/O

608 • VAPOR, GRANITE

Combination of full grain leather and durable textile upper.

Metal hardware.

NAVIC FIT SYSTEM<sup>™</sup> delivers a natural midfoot lock down.

2079151 Women's 5 - 11, 12

OutDry<sup>™</sup> waterproof, breathable construction. Rubber toe cap and heel for added protection and durability.

### MIDSOLE

VIBRAM® PU-like midsole compound for long lasting comfort. Midfoot shank for torsional stability.

### OUTSOLE

TECHLITE\* NAVICFIT

VIBRAM® outsole provides the optimal balance of traction and durability for a responsive ride on unpredictable terrain.

19.2 oz. / 544 g

ADAPT**TRAX** 



010 • BLACK, AFRICAN VIOLET



091 • MOONSTONE, SOFT TAUPE

### PEAKFREAK<sup>™</sup> HERA MID OUTDRY<sup>™</sup>

Crafted for her offering improved fit, comfort, and functionality. Approachable design delivers performance solutions through her lens.

### UPPER

Gender Specific Comfort Zones: Tongue Lace Pillow, Heel Foam Engineering and Met Flex Window

Multi-mesh construction delivers breathability & support.

Met Flex window delivers improved comfort.

2100201 Women's 5 - 11, 12



075 • CUMULUS GREY, TEAL

### **PEAKFREAK<sup>™</sup> HERA OUTDRY<sup>™</sup>**

Crafted for her offering improved fit, comfort, and functionality. Approachable design delivers performance solutions through her lens.

Gender Specific Comfort Zones: Tongue Lace Pillow, Heel Foam Engineering and Met Flex Window.

Multi-mesh construction delivers breathability & support.

Met Flex window delivers improved comfort.

2100191 Women's 5 - 11, 12

NAVIC FIT SYSTEM<sup>™</sup> delivers a natural midfoot lock down.

OutDry<sup>™</sup> waterproof, breathable construction.

### MIDSOLE

TECHLITE+<sup>™</sup> delivers responsive cushioning and stability, without sacrificing comfort.

### OUTSOLE

ADAPT TRAX<sup>™</sup> outsole provides exceptional traction in wet and dry conditions.

10.9 oz. / 309 g

### TECHLITE\* NAVICFIT ADAPTTRAX









NAVIC FIT SYSTEM<sup>™</sup> delivers a natural midfoot lock down.

OutDry<sup>™</sup> waterproof, breathable construction.

### MIDSOLE

TECHLITE+<sup>™</sup> delivers responsive cushioning and stability, without sacrificing comfort.

### OUTSOLE

ADAPT TRAX<sup>™</sup> outsole provides exceptional traction in wet and dry conditions.

10.3 oz. / 289 g





### PEAKFREAK RUSH<sup>™</sup> OUTDRY<sup>™</sup>

Serving the adventurist hiker seeking lightweight protective solutions delivering cushioning, comfort and visual protection.

### UPPER

NAVIC FIT SYSTEM<sup>™</sup> delivers a natural midfoot lock down.. Breathable mesh upper with no sew

midfoot protection. Added stability provided by navic fit and a full rand.

Engineered for her Met Flex window and Heel Collar delivers added comfort.

Rubber toe cap and heel for additional protection and durability.

MIDSOLE

Omni-Max<sup>™</sup> Plus system: An engineered TECHLITE+<sup>™</sup> midsole cradles the heel for optimal balance while the deflection domes in the forefoot and heel absorb impact, working together to reduce stress on the foot.

Deep flex grooves in the forefoot offer enhanced motion allowing for a more efficient stride. Molded TECHLITE<sup>™</sup> Eco insole using 20% recycled content for long lasting support, cushioning and performance.

### OUTSOLE

ADAPT TRAX<sup>™</sup> outsole provides exceptional traction in wet and dry conditions. 4 mm outsole lugs with angular front and rear orientations provide the optimal balance between traction and durability on multi-directional terrain.

10.7 oz. / 303 g

F









### PEAKFREAK ROAM<sup>™</sup> WATERPROOF

Serving the everyday adventurist seeking a lightweight and protective solution. Offering all day comfort, visual protection, and underfoot traction to handle the door to trails.

### UPPER

010 • BLACK, TEAL

Omni-TECH<sup>™</sup> waterproof breathable construction. Durable mesh upper with protective leather cage, navic fit for a secure lockdown, and a toe and heel counter for added protection.

2108401 Women's 5 - 11, 12

OMNI-TECH ομνι-μαχ TECHLITE



Omni-Max<sup>™</sup>: Using a TECHLITE<sup>™</sup> midsole, a specially designed heel and midfoot aids in creating a stable platform.

Deflection domes in the forefoot and heel reduce load impact for better comfort and rebound.

Flex grooves in the forefoot provide flexibility and better push off.

TECHLITE™ Eco insole using 20% recycled content for long lasting comfort.

Omni-GRIP<sup>™</sup> non-marking traction rubber.

TECHLITE\* NAVICFIT ADAPTTRAX





125 SEA SALT, TEAL

### HATANA<sup>™</sup> MAX OUTDRY<sup>™</sup>

Born from the desire to pick up and go the Hatana's DNA is anchored in performance. Delivering Hiking, Running or Scrambling utility for the diverse outdoor adventures that await.

### UPPER

Breathable open cell mesh with synthetic overlays and TPU Midfoot Structure for extra protection. NAVIC FIT SYSTEM<sup>™</sup> delivers a natural midfoot lock down.



### MIDSOLE

TECHLITE+<sup>™</sup> Single density foam midsole delivers a responsive underfoot cushioning experience while providing superior comfort and stability on the trail.

### OUTSOLE

ADAPT TRAX<sup>™</sup> outsole provides exceptional traction in wet and dry conditions.

13 oz. / 368 g



OUTSOLE

10.1 oz. / 289 g



2108431 Women's 5 - 11, 12

2108432 Wides 5 - 11, 12

023 ● CITY GREY, GRANITE PURPLE





096 SOFT TAUPE, SNOWDRIFT

### **HATANA<sup>™</sup> BREATHE**

Born from the desire to pick up and go the Hatana's DNA is anchored in performance. Delivering Hiking, Running or Scrambling utility for the diverse outdoor adventures that await.

### UPPER

Breathable open cell mesh with synthetic overlays and TPU Midfoot Structure for extra protection. NAVIC FIT SYSTEM<sup>™</sup> delivers a natural midfoot lock down.

### 1982331 Women's 5 - 11, 12

### MIDSOLE

TECHLITE+<sup>™</sup> Single density foam midsole delivers a responsive underfoot cushioning experience while providing superior comfort and stability on the trail.

### OUTSOLE

ADAPT TRAX<sup>™</sup> outsole provides exceptional traction in wet and dry conditions.

13 oz. / 368 g



**S25** 

WOMEN'S CLASSIC HIKE

### OMNI-TECH OMNI-MAX TECHLITE



036 • + MONUMENT, TEAL

### **NEWTON WANDER**<sup>™</sup>

The perfect blend of heritage and contemporary, the Newton Wander combines classic design and materials with modern underfoot technology.

### UPPER

Waterproof suede upper with metal hardware. Omni-TECH<sup>™</sup> waterproof breathable construction.

### MIDSOLE

Omni-Max<sup>™</sup> system: Using a TECHLITE<sup>™</sup> midsole, a specially designed heel and midfoot aids in creating a stable platform.

2125531 Women's 5 - 11, 12 2125532 Wides 5 - 11



083 • + CLOUD GREY, COOL GREEN

Deflection domes in the forefoot and heel reduce load impact for better comfort and rebound. Flex grooves in the forefoot provide flexibility and better push off.

TECHLITE™ Eco insole using 20% recycled content for long lasting comfort.

### OUTSOLE

Omni-GRIP<sup>™</sup> non-marking traction rubber.

ΟΜΝΙ-ΜΑΧ

12.9 oz. / 365 g

TECHLITE





010 • + BLACK, TEAL

### **NEWTON WANDER<sup>™</sup> LTR**

The perfect blend of heritage and contemporary, the Newton Wander combines classic design and materials with modern underfoot technology.

### UPPER

Waterproof leather upper with metal hardware. Omni-TECH<sup>™</sup> waterproof breathable construction.

### MIDSOLE

Omni-Max<sup>™</sup> system: Using a TECHLITE<sup>™</sup> midsole, a specially designed heel and midfoot aids in creating a stable platform.

2125521 Women's 5 - 11, 12 2125522 Wides 5 - 11

Deflection domes in the forefoot and heel reduce load impact for better comfort and rebound. Flex grooves in the forefoot provide flexibility and better push off.

TECHLITE<sup>™</sup> Eco insole using 20% recycled content for long lasting comfort.

### OUTSOLE

Omni-GRIP<sup>™</sup> non-marking traction rubber.

12.9 oz. / 365 g







053 • + GRAPHITE, DAREDEVIL

055 • + GRAPHITE, BRIGHT PLUM C/O

# **CRESTWOOD<sup>™</sup> MID WATERPROOF**

A lightweight and durable waterproof mid height shoe designed for multiple activities on the trail.

### UPPER

Combination suede leather, mesh and webbing. Omni-TECH<sup>™</sup> waterproof breathable seam-sealed membrane bootie construction.

2099861 Women's 5 - 11, 12 2099862 Wides 5 - 11, 12



231 • + CORDOVAN, MUD C/O

### MIDSOLE

TECHLITE<sup>™</sup> lightweight midsole for long lasting comfort, superior cushioning, and high energy return.

### OUTSOLE

Omni-GRIP™ non-marking traction rubber.

11.4 oz. / 323 g

### OMNI-TECH TECHLITE



091 • + MOONSTONE, SOFT TAUPE



053 • + GRAPHITE, WILD IRIS

### **CRESTWOOD<sup>™</sup> WATERPROOF**

A lightweight and durable waterproof shoe designed for multiple activities on the trail.

### UPPER

Combination suede leather, mesh and webbing. Omni-TECH™ waterproof breathable seam-sealed membrane bootie construction.

2099881 Women's 5 - 11, 12 2099882 Wides 5 - 11, 12



271 • + ANCIENT FOSSIL, PEBBLE C/O

MIDSOLE TECHLITE<sup>™</sup> lightweight midsole for long lasting comfort, superior cushioning, and high energy

### OUTSOLE

Omni-GRIP<sup>™</sup> non-marking traction rubber.

10.5 oz. / 298 g

TECHLITE



053 • + GRAPHITE, PACIFIC RIM C/O

055 • + GRAPHITE, KETTLE

### **CRESTWOOD**<sup>™</sup>

A lightweight and durable waterproof shoe designed for multiple activities on the trail.

### UPPER

Combination upper featuring leather, mesh and webbing.

1781141 Women's 5 - 11, 12 1781142 Wides 5 - 11

### MIDSOLE

TECHLITE<sup>™</sup> lightweight midsole for long lasting comfort, superior cushioning, and high energy return.

OUTSOLE Omni-GRIP<sup>™</sup> non-marking traction rubber.

10.2 oz. / 291 g





005 • + KETTLE, BLUSH ROSE C/O

# STRATA TRAIL<sup>™</sup> MID WP

A lightweight and durable shoe designed for multiple activities on the trail.

### UPPER

UPPER

Omni-TECH<sup>™</sup> waterproof breathable construction. Synthetic leather overlays provide protection and a natural lock down.

Mesh and suede upper provides exceptional fit and support.

2078561 Women's 5 - 11 2078562 Wides 5 - 11



033 • + TI GREY STEEL, SAGE LEAF C/O

Gusseted tongue keeps the debris out.

### MIDSOLE

TECHLITE<sup>™</sup> lightweight midsole for long lasting comfort, superior cushioning, and high energy return.

### OUTSOLE

Omni-GRIP<sup>™</sup> non-marking traction rubber.

12 oz. / 340 g

TECHLITE



089 • + DARK GREY, TEAL



**088 • +** STEAM, EVE C/O

### Gusseted tongue keeps the debris out.

OMNI-TECH

### MIDSOLE

TECHLITE<sup>™</sup> lightweight midsole for long lasting comfort, superior cushioning, and high energy return.

### OUTSOLE

Omni-GRIP<sup>™</sup> non-marking traction rubber.

11.5 oz. / 326 g

TECHLITE



053 • + GRAPHITE, VAPOR



# STRATA TRAIL<sup>™</sup> LOW

A lightweight and durable shoe designed for multiple activities on the trail.

### UPPER

Synthetic leather overlays provide protection and a natural lock down.

Mesh and suede upper provides exceptional fit and support.

2101361 Women's 5 - 11 2101362 Wides 5 - 11

Gusseted tongue keeps the debris out.

### MIDSOLE

TECHLITE<sup>™</sup> lightweight midsole for long lasting comfort, superior cushioning, and high energy return.

### OUTSOLE

Omni-GRIP<sup>™</sup> non-marking traction rubber.

10.5 oz. / 297.6 g



**397 • +** STONE GREEN, RAW HONEY

natural lock down. Mesh and suede upper provides exceptional fit and support. 2078551 Women's 5 - 11 2078552 Wides 5 - 11

STRATA TRAIL<sup>™</sup> LOW WP A lightweight and durable shoe designed for multiple activities on the trail.

Omni-TECH<sup>™</sup> waterproof breathable construction.

Synthetic leather overlays provide protection and a





010 • + BLACK, SAGE LEAF C/O

UPPER

033 • + TI GREY STEEL, JUICY C/O



### MIDSOLE

255 • + MUD, NEW MOON C/O

TECHLITE<sup>™</sup> lightweight midsole for long lasting comfort, superior cushioning, and high energy return.

### OUTSOLE

Omni-GRIP™ non-marking traction rubber.

11.2 oz. / 317 g



**397 • +** STONE GREEN, RAW HONEY



NAVICFIT ADAPTTRAX





2077801 Women's 5 - 11

2077802 Wides 5 - 11

**010 •** BLACK, SEA SALT

# KONOS RUSH<sup>™</sup>

Our lightest trail runner offers a responsive cushioned experience for chasing FKT's.

Leather and mesh upper with metal hardware.

Omni-TECH<sup>™</sup> waterproof breathable construction.

### UPPER

A breathable mesh upper with specific engineered zones of support.

Haptic printed heel and toe cap for additional lightweight protection. NAVIC FIT SYSTEM™ delivers a natural midfoot

lock down.

**2108351** Women's 5 - 11, 12

### MIDSOLE

TECHLITE\*

TECHLITE+<sup>™</sup> midsole delivers a responsive experience. The design provides optimal flexibility in the Forefoot delivering an efficient stride. Molded TECHLITE<sup>™</sup> Eco insole using 20% recycled content for long lasting support, cushioning and performance.

ADAPT**TRAX** 

OUTSOLE

ADAPT TRAX<sup>™</sup> outsole provides exceptional traction in wet and dry conditions.

**TECHLITE**<sup>+</sup>

8 oz. / 226 g





010 • BLACK, SHARK

### 655 • PINK HAZE, ERASER PINK

# VOYAGER FLX PCT

The voyager is intended to deliver on-trail protection, flexibility, comfort and traction but for the street and everyday adventures.

### UPPER

Omni-SHIELD<sup>™</sup> water and stain resistant treatment. Mixed mesh and TPU overlays with water resistance technology.

2109421 Women's 5 - 11, 12

### MIDSOLE

TECHLITE+<sup>™</sup> Single density foam midsole delivers a responsive underfoot cushioning experience while providing superior comfort and stability on the trail.

### OUTSOLE

ADAPT TRAX<sup>™</sup> outsole provides exceptional traction in wet and dry conditions. Articulated tooling delivers increased flexibility and traction on a variety of surfaces.

8.3 oz. / 232 g







083 • CLOUD GREY, CANVAS TAN

### **VOYAGER FLX**<sup>TM</sup>

The voyager is intended to deliver on-trail protection, flexibility, comfort and traction but for the street and everyday adventures.

### UPPER

Mixed modern materials with stretch and stability in key areas.

2109411 Women's 5 - 11, 12

### MONTRAIL<sup>™</sup> TRINITY<sup>™</sup> AG II

Our Pinnacle Trail shoe for Runners seeking a lightweight responsive experience for racing or fast paced trail adventures. Tested in the wild and validated by our athletes. The Adaptive Guidance plate technology optimize energy return and forward momentum so you can run faster, not harder.

### UPPER

Lightweight Breathable Mesh with asymmetrical lacing.

Haptic print delivers additional lightweight stability. NAVIC FIT SYSTEM<sup>™</sup> delivers a natural midfoot lock down.

2062681 Women's 5 - 11

### MONTRAIL<sup>™</sup> TRINITY<sup>™</sup> MX

Our pinnacle trail running shoe engineered to keep you on the trails longer. The MX delivers our highest level of PLUSH cushioning, Traction and Protection designed for a wide range of trail running activities.

### UPPER

Seamless mesh with asymmetrical lacing provides exceptional fit and support.

Haptic print delivers additional lightweight stability. NAVIC FIT SYSTEM<sup>™</sup> delivers a natural midfoot lock down

### MIDSOLE

TECHLITE™ PLUSH is our Pinnacle max cushioning experience with a signature design.

2027141 Women's 5 - 11

### MIDSOLE

TECHLITE+<sup>™</sup> Single density foam midsole delivers a responsive underfoot cushioning experience while providing superior comfort and stability on the trail.

### OUTSOLE

ADAPT TRAX<sup>™</sup> outsole provides exceptional traction in wet and dry conditions. Articulated tooling delivers increased flexibility and traction on a variety of surfaces.

7.8 oz. / 220 g

### TECHLITE\* NAVICFIT ADAPTTRAX

### MIDSOLE

TECHLITE+<sup>™</sup> Dual-density midsole system delivers responsive cushioning and stability without sacrificing comfort.

Adaptive Guidance Pebax<sup>®</sup> Plate delivers multidirectional stability and forward propulsion. Total Ride Hts:32mm heel/24mm Forefoot. Molded TECHLITE™ Eco insole using 20% recycled content for long lasting support, cushioning and performance.

### OUTSOLE

ADAPT TRAX<sup>™</sup> outsole provides exceptional traction in wet and dry conditions. Run Specific Traction with 4mm Lug Heights.

8.1 oz. / 229 g



Delivers the smoothest transition and greater durability than any foam we have ever created. TPU Heel Clip for added Stability.

Total Ride Hts:36mm heel/28mm Forefoot. Rocker geometry creates seamless forward momentum.

Molded TECHLITE<sup>™</sup> Eco insole using 20% recycled content for long lasting support, cushioning and performance.

### OUTSOLE

ADAPT TRAX<sup>™</sup> outsole provides exceptional traction in wet and dry conditions. Run Specific Traction with 5mm Lug Heights.

10.2 oz. / 289.8 g







518 • GRANITE PURPLE, VAPOR

### OMNI-MAX TECHLITE







011 • SHARK, BLACK

# **TERRASTRIDE<sup>™</sup> CRZ**

Created for the dynamic active for a 365 day wearable sneaker that can be worn for urban exploration, travel, and is commute ready. All day versatile sneaker that is comfort rooted and wearable.

### UPPER

Mixed material upper with suede details for a lifestyle aesthetic Traditional laces for a seamless fit.

2115101 Women's 5 - 11, 12



### MIDSOLE

Omni-Max<sup>™</sup> Plus system: An engineered TECHLITE+<sup>™</sup> midsole cradles the heel for optimal balance while the deflection domes in the forefoot and heel absorb impact, working together to reduce stress on the foot.

Deep flex grooves in the forefoot offer enhanced motion allowing for a more efficient stride. TECHLITE<sup>™</sup> Eco insole using 20% recycled content for long lasting comfort.

OUTSOLE

Omni-GRIP<sup>™</sup> non-marking traction rubber.

8.8 oz. / 250 g



063 • GREY ICE, SAGE LEAF C/O

012 • BLACK, TITANIUM II

# DRAINMAKER<sup>™</sup> XTR

The DRAINMAKER XTR is a water performance shoe that's lightweight & quick drying. It has superior water venting and rubber lugs that are micro-siped for surefooted traction.

### UPPER

Mix of synthetic, mesh and webbing to provide a secure yet breathable and drain-able upper for all your water activities.

2062521 Women's 5 - 11, 12





663 • CHIANTI, DUSTY CRIMSON

### MIDSOLE

Omni-GRIP™ LT is our newest innovation to deliver incredible comfort to your outdoor adventure. Omni-GRIP<sup>™</sup> LT is a combination of step in comfort and reduced weight.

### OUTSOLE

Omni-GRIP™ LT along with added rubber with micro-siping in high traction areas for superior traction.

8.3 oz. / 236 g





### **TERRASTRIDE<sup>™</sup> ARO**

Created for the everyday enthusiast for an easy to wear sneaker. Provides intentional breathability and step in comfort for exploration.

### UPPER

Engineered mesh upper for comfort and breathability.

Dynamic webbing for a lifestyle aesthetic. Lace for a secure fit.

### MIDSOLE

Molded TECHLITE<sup>™</sup> Eco insole using 20% recycled content for long lasting support, cushioning and performance.

2115261 Women's 5 - 11, 12

Omni-GRIP™ LT is our newest innovation to deliver incredible comfort to your outdoor adventure. Omni-GRIP<sup>™</sup> LT is a combination of step in comfort and reduced weight.

Multiple open ports that flow from inside the shoe to the outside for superior breathability.

### OUTSOLE

Omni-GRIP™ LT along with added rubber with micro-siping in high traction areas for superior traction.

8.7 oz. / 246 g













### **TERRASTRIDE<sup>™</sup> SLC**

Created for the everyday enthusiast for an easy to wear sneaker. Provides intentional breathability and step in comfort for exploration.

### UPPER

Easy on and off engineered knitted upper for a seamless slip on.

Intentional pull tabs for easy on and off.

Molded TECHLITE™ Eco insole using 20% recycled content for long lasting support, cushioning and

2115091 Women's 5 - 11, 12



Multiple open ports that flow from inside the shoe to the outside for superior breathability.

### OUTSOLE

OMNI-MAX

Omni-GRIP<sup>™</sup> LT along with added rubber with micro-siping in high traction areas for superior traction.

TECHLITE

8.3 oz. / 236 g



100 • WHITE, BLACK



Inspired by the shape of a pinecone, Omni-Max

is the ultimate shoe for your outdoor exploration. An engineered underfoot system delivers superior comfort and traction you need to tackle any

278 • + DARK STONE, WHISPER C/O

Met Flex window delivers improved comfort. Omni-SHIELD<sup>™</sup> water and stain resistant treatment.

### MIDSOLE

Omni-Max<sup>™</sup> system: Using a TECHLITE<sup>™</sup> midsole, a specially designed heel and midfoot aids in creating a stable platform.

Deflection domes in the forefoot and heel reduce load impact for better comfort and rebound. Flex grooves in the forefoot provide flexibility and better push off.

### OUTSOLE

Omni-GRIP<sup>™</sup> non-marking traction rubber.

ΟΜΝΙ-ΜΑΧ

9 oz. / 256.4 g

TECHLITE



### UPPER

biomechanics.

**BETHANY**<sup>TM</sup>

Gender Specific Comfort Zones: Tongue Lace Pillow, Heel Foam Engineering and Met Flex Window

terrain while providing stability to keep you moving. A women specific upper crafted for her

Breathable multi-mesh materials with suede overlays for added protection.

2062531 Women's 5 - 11, 12 2062532 Wides 5 - 11, 12





278 • DARK STONE, WHITE

### **BETHANY CRZ**<sup>™</sup>

Grab the Bethany CRZ<sup>™</sup> on the way to your next daily adventure. In the city, or on the trails the Omni-Max<sup>™</sup> technology provides stability, comfort, and traction. Which ensures you can enjoy the outdoors longer.

### UPPER

Breathable mesh upper, with a synthetic overlay midfoot piece to ensure you are locked in and supported all day long.

2108811 Women's 5 - 11, 12

### MIDSOLE

Omni-Max<sup>™</sup> system: Using a TECHLITE<sup>™</sup> midsole, a specially designed heel and midfoot aids in creating a stable platform.

Deflection domes in the forefoot and heel reduce load impact for better comfort and rebound. Flex grooves in the forefoot provide flexibility and better push off.

TECHLITE™ Eco insole using 20% recycled content for long lasting comfort.

### OUTSOLE

Omni-GRIP<sup>™</sup> non-marking traction rubber.

7.8 oz. / 223 g





010 • BLACK, TITANIUM II C/O

# LANDROAMER<sup>™</sup> TRAILRIDER

Built for hitting the trails when out on your adventures. The one shoe you can take for hiking, biking or commuting. Trusted traction and outdoor style that says Columbia.

### UPPER

Omni-SHIELD<sup>™</sup> water and stain resistant treatment. Mixed materials of textile, leather and rubber with reflective details.

Elastic lace holder and pull tab.

2103001 Women's 5 - 11, 12



### KONOS<sup>™</sup> HIKER 2-STRAP

Inspired by the shape of a pinecone, Konos is the ultimate sandal for your outdoor exploration. An engineered Omni-Max™ underfoot system delivers superior comfort and traction to tackle any terrain while providing stability to keep you progressing.

### UPPER

Suede and synthetic leather with two hook and loop closure straps for adjustable fit.

### MIDSOLE

Antimicrobial treatment on footbed.

2121311 Women's 5 - 12, Full Sizes Only

Omni-Max<sup>™</sup> system: Using a TECHLITE<sup>™</sup> midsole, a specially designed heel and midfoot aids in creating a stable platform.

Our new cushioning is a proprietary compound that delivers high performance underfoot while

Derived from 50% or more bio based materials, it delivers lightweight cushioning and durability all with an eye to circularity.

8.5 oz. / 239.2 g

TECHLITE

Omni-GRIP<sup>™</sup> non-marking traction rubber.

OMNI-MAX

Deflection domes in the forefoot and heel reduce load impact for better comfort and rebound. Flex grooves in the forefoot provide flexibility and better push off.

### OUTSOLE

MIDSOLE

OUTSOLE

TECHLITE Live.™

supporting sustainability.

Omni-GRIP<sup>™</sup> non-marking traction rubber.

CARDBOARD HANGER 6.5 oz. / 186 g

### ομνι-μαχ TECHLITE

**477** ● WHISPER, BERRY PATCH

247 • CANVAS TAN, SNOWDRIFT

271 • ANCIENT FOSSIL, DELTA



010 • BLACK, COSMOS

### KONOS GLOBETROT<sup>™</sup>

Inspired by the shape of a pinecone, Konos is the ultimate sandal for your outdoor exploration. An engineered Omni-Max™ underfoot system delivers superior comfort and traction to tackle any terrain while providing stability to keep you progressing.

### UPPER

Webbing sandal with 3 adjustable hook and loop straps for the perfect fit.

### MIDSOLE

Antimicrobial treatment on footbed.

2126911 Women's 5 - 12, Full Sizes Only







010 • BLACK, DARK STONE 193 • LIGHT SAND, DOVE

### PEAKFREAK ROAM<sup>™</sup> SANDAL

Serving the everyday adventurist seeking a lightweight and easy to wear sandal. A go to option for exploration and camping.

### UPPER

Adjustable two strap hook and loop for a seamless fit

Stretched heel for a comfort fit.

2108831 Women's 5 - 12, Full Sizes Only

Omni-Max<sup>™</sup> system: Using a TECHLITE<sup>™</sup> midsole, a specially designed heel and midfoot aids in creating a stable platform.

Deflection domes in the forefoot and heel reduce load impact for better comfort and rebound. Flex grooves in the forefoot provide flexibility and better push off.

OUTSOLE

Omni-GRIP<sup>™</sup> non-marking traction rubber.

CARDBOARD HANGER 6.6 oz. / 188 g



419 • INDIA INK, GRANITE PURPLE

### MIDSOLE

Omni-GRIP™ LT is our newest innovation to deliver incredible comfort to your outdoor adventure. Omni-GRIP<sup>™</sup> LT is a combination of step in comfort and reduced weight.

### OUTSOLE

Lightweight ground contact EVA for traction and comfort.

CARDBOARD HANGER 5.8 oz. / 164 g







125 • SEA SALT, PINK HAZE





010 • BLACK, OXFORD TAN

395 • GREY GREEN, TI GREY STEEL

# PEAKFREAK ROAM<sup>™</sup> SLIDE

Serving the everyday adventurist seeking a lightweight and easy to wear slide. A go to option for exploration and camping.

### UPPER

One strap slide on for easy on and off. Buckle for a tasteful lifestyle detail.

2108841 Women's 5 - 12, Full Sizes Only





010 • BLACK, BLACK

### 655 • PINK HAZE, PINK HAZE

### **CREEKSIDER**<sup>™</sup>

The CREEKSIDER is a lightweight, AND comfortable adventure shoe with great traction and drainage. It's easy-on and comfortable for a day at the beach or weekend at the lake.

### UPPER

Omni-GRIP™ LT is a combination of step in comfort and reduced weight.

There's a frosted TPU strap that can be pivoted forward for easy on, or flipped back for a more secure fit.

2062571 Women's 5 - 12, Full Sizes Only

### MIDSOLE

MIDSOLE

OUTSOLE

comfort.

and reduced weight.

Omni-GRIP<sup>™</sup> LT is our newest innovation to deliver incredible comfort to your outdoor adventure.  $\mathsf{Omni}\text{-}\mathsf{GRIP}^{\scriptscriptstyle\mathsf{M}}\operatorname{LT}\ \text{is a combination of step in comfort}$ and reduced weight.

Omni-GRIP™ LT is our newest innovation to deliver

incredible comfort to your outdoor adventure.  $\mathsf{Omni}\text{-}\mathsf{GRIP}^{\mathsf{\tiny M}}\,\mathsf{LT}\;\;\mathsf{is}\;\mathsf{a}\;\mathsf{combination}\;\mathsf{of}\;\mathsf{step}\;\mathsf{in}\;\mathsf{comfort}\;$ 

Lightweight ground contact EVA for traction and

CARDBOARD HANGER 5.7 oz. / 162 g

### OUTSOLE

Omni-GRIP<sup>™</sup> LT is our newest outsole technology where we deliver performance traction minus the weight of traditional rubber soles. Saves over 50% of the weight of traditional rubber

while delivering incredible traction for every step you take.

Aggressive lugs for multi-surface traction.

PLASTIC HANGER 6.7 oz. / 190 g



010 • BLACK, BLACK C/O

# **THRIVE<sup>™</sup> REVIVE**

Exceptional comfort slide that is easy on & off for post activity revival. Delivers OMNI-GRIP™ LT newest innovation for cushioning for underfoot comfort and traction. The ultimate recovery slide post run, hike, backpacking or to simply wear around a campfire.

### UPPER

Easy on & off one piece strap with breathable windows

2027281 Women's 5 - 12, Full Sizes Only

MIDSOLE

Omni-GRIP™ LT is our newest innovation to deliver incredible comfort to your outdoor adventure. Omni-GRIP™ LT is a combination of step in comfort and reduced weight.

### OUTSOLE

Lightweight ground contact EVA for traction and comfort.

PLASTIC HANGER 9 oz. / 256.4 g





477 • WHISPER, WHISPER C/O



All around purposefully lightweight flip for all day wear. Delivers Omni-Grip™ LT newest innovation for cushioning for underfoot comfort and traction.

### UPPER

Seamless easy on strap with comfort cues.

### MIDSOLE

Omni-GRIP™ LT is our newest innovation to deliver incredible comfort to your outdoor adventure.

2068391 Women's 5 - 12, Full Sizes Only

Omni-GRIP<sup>™</sup> LT is a combination of step in comfort and reduced weight.

Midsole sidewalls inspired from the Omni-Max™ Hike and their distinctive visual language. Textured footbed for visual comfort.

### OUTSOLE

Lightweight ground contact EVA for traction and comfort.

Outsole tethers to Omni-Max<sup>™</sup> pinecone design.

CARDBOARD HANGER 4.1 oz. / 117.2 g





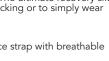
581 • SNOWDRIFT, SNOWDRIFT



193 • LIGHT SAND, LIGHT SAND C/O







OMNI-MAX TECHLITE NAVICFIT

16





# CASTBACK<sup>™</sup> TC PFG<sup>™</sup>

Premium and performance built to wear well on and off the boat.

### UPPER

NAVIC FIT SYSTEM<sup>™</sup> delivers a natural midfoot lock down.

Rich mix of premium materials for an elevated look and feel.

Collapsible heel for an easy-on comfortable experience.

2079421 Women's 5 - 11, 12

### MIDSOLE

Omni-Max<sup>™</sup> Plus system: An engineered TECHLITE+<sup>™</sup> midsole cradles the heel for optimal balance while the deflection domes in the forefoot and heel absorb impact, working together to reduce stress on the foot.

Deep flex grooves in the forefoot offer enhanced motion allowing for a more efficient stride.

### OUTSOLE

Grippy razor sipings on the rubber outsole for the best on-boat performance.

8.3 oz. / 236 g

### OMNI-MAX **TECHLITE** NAVIC FIT



125 • + SEA SALT, ICY MORN C/O

021 • + GREY ASH, PEACH FIZZ C/O

# CASTBACK<sup>™</sup> PFG

Inspired by the shape of a pinecone, Omni-Max™ is the ultimate shoe for your outdoor exploration. An engineered underfoot system delivers superior comfort and traction you need to tackle any terrain while providing stability to keep you progressing. Omni-Max™ is made to take on the boat to perform.

### UPPER

An all around performance upper with mixed material mesh for breathability. NAVIC FIT SYSTEM<sup>™</sup> delivers a natural midfoot

lock down. Drainage ports for on boat water drainage.

2062701 Women's 5 - 11, 12 2062702 Wides 5 - 11

Water and stain resistant treatment.

### MIDSOLE

Omni-Max™: Using a TECHLITE™ midsole, a specially designed heel and midfoot aids in creating a stable platform.

Deflection domes in the forefoot and heel reduce load impact for better comfort and rebound. Flex grooves in the forefoot provide flexibility and better push off.

### OUTSOLE

Grippy razor sipings on the rubber outsole for the best on-boat performance.

8.9 oz. / 253.5 g





# **BOATSIDE<sup>™</sup> PFG**

The Boatside has a relaxed fit and a thick foam cushioned Midsole OMNI-GRIP™ LT midsole/ outsole that provides a very comfortable feel and fresh aesthetic to compliment the PFG lifestyle.

### UPPER

Relaxed fit for enhanced comfort and easy off and on.

Mix of Canvas and suede upper for a casual look and relaxed feel.

### MIDSOLE

Omni-GRIP<sup>™</sup> LT is our newest innovation to deliver incredible comfort to your outdoor adventure.

2062741 Women's 5 - 12, Full Sizes Only 2062742 Wides 5 - 11, Full sizes Only

Omni-GRIP<sup>™</sup> LT is a combination of step in comfort and reduced weight.

### OUTSOLE

Omni-GRIP<sup>™</sup> LT is our newest outsole technology where we deliver performance traction minus the weight of traditional rubber soles.

Saves over 50% of the weight of traditional rubber while delivering incredible traction for every step you take.

PFG specific traction pattern and design.

HANGER IN BOX 5.4 oz. / 166 g



# OMNI-MAX TECHLITE\* NAVICIT ADAPTTRAX



075 • CUMULUS GREY, BLUE ECHO



010 • BLACK, SHARK C/O 088 • STEAM, RIVER BLUE

### KONOS<sup>™</sup> TRS OUTDRY<sup>™</sup> MID

Inspired by the shape of a pinecone, Konos is the ultimate shoe for your outdoor exploration. An engineered Omni-Max<sup>™</sup> underfoot system delivers superior comfort and traction to tackle any terrain while providing stability to keep you progressing.

### UPPER

Technical mesh upper with no-sew overlays for added durability and support.

NAVIC FIT SYSTEM<sup>™</sup> delivers a natural midfoot lock down.

OutDry<sup>™</sup> waterproof breathable construction.

**2103761** Men's 7 - 12, 13, 14, 15

### MIDSOLE

Omni-Max<sup>™</sup> Plus system: An engineered TECHLITE+<sup>™</sup> midsole cradles the heel for optimal balance while the deflection domes in the forefoot and heel absorb impact, working together to reduce stress on the foot.

Deep flex grooves in the forefoot offer enhanced motion allowing for a more efficient stride.

### OUTSOLE

ADAPT TRAX<sup>™</sup> outsole provides exceptional traction in wet and dry conditions.

12.8 oz. / 364 g

### OMNI-MAX TECHLITE\* NAVICFIT ADAPTTRAX



KONOS<sup>™</sup> TRS OUTDRY

added durability and support.

Inspired by the shape of a pinecone, Konos is the ultimate shoe for your outdoor exploration. An engineered Omni-Max™ underfoot system delivers

superior comfort and traction to tackle any terrain while providing stability to keep you progressing.

Technical mesh upper with no-sew overlays for

NAVIC FIT SYSTEM<sup>™</sup> delivers a natural midfoot

036 • MONUMENT, MOUNTAIN RED C/O



366 • GREENSCAPE, RED QUARTZ

MIDSOLE

Omni-Max<sup>™</sup> Plus system: An engineered TECHLITE+<sup>™</sup> midsole cradles the heel for optimal balance while the deflection domes in the forefoot and heel absorb impact, working together to reduce stress on the foot.

Deep flex grooves in the forefoot offer enhanced motion allowing for a more efficient stride.

### OUTSOLE

ADAPT TRAX<sup>™</sup> outsole provides exceptional traction in wet and dry conditions.

11 oz. / 311 g

OMNI-MAX TECHLITE\* NAVICFIT ADAPTTRAX





100 • WHITE, POPPY RED C/O

**KONOS<sup>™</sup> TRS** 

028 • GRILL, NAPA GREEN C/O

Inspired by the shape of a pinecone, Konos is the ultimate shoe for your outdoor exploration. An engineered Omni-Max<sup>™</sup> underfoot system delivers superior comfort and traction to tackle any terrain while providing stability to keep you progressing.

### UPPER

UPPER

lock down.

Technical mesh upper with no-sew overlays for added durability and support. NAVIC FIT SYSTEM™ delivers a natural midfoot lock down.

2079321 Men's 7 - 12, 13, 14, 15

### MIDSOLE

Omni-Max<sup>™</sup> Plus system: An engineered TECHLITE+<sup>™</sup> midsole cradles the heel for optimal balance while the deflection domes in the forefoot and heel absorb impact, working together to reduce stress on the foot.

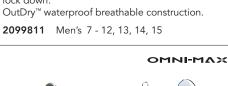
Deep flex grooves in the forefoot offer enhanced motion allowing for a more efficient stride.

### OUTSOLE

ADAPT TRAX<sup>™</sup> outsole provides exceptional traction in wet and dry conditions.

9 oz. / 255 g









012 • + BLACK, SHARK C/O

### KONOS<sup>™</sup> LOW

Inspired by the shape of a pinecone, Konos is the ultimate shoe for your outdoor exploration. An engineered Omni-Max™ underfoot system delivers superior comfort and traction to tackle any terrain while providing stability to keep you progressing.

### UPPER

Mesh upper with synthetic overlays for added durability and support.

Omni-SHIELD™ water and stain resistant treatment.

2063471 Men's 7 - 12, 13, 14, 15 2063472 Wides 7 - 12, 13, 14, 15



088 • + STEAM, MOUNTAIN RED C/O



### MIDSOLE

Omni-Max<sup>™</sup> system: Using a TECHLITE<sup>™</sup> midsole, a specially designed heel and midfoot aids in creating a stable platform.

Deflection domes in the forefoot and heel reduce load impact for better comfort and rebound. Flex grooves in the forefoot provide flexibility and better push off.

### OUTSOLE

Omni-GRIP<sup>™</sup> non-marking traction rubber.

10.1 oz. / 286 g







### OMNI-MAX TECHLITE







### VERTISOL TRAIL

Inspired by the shape of a pinecone Omni-Max is the ultimate shoe for your outdoor exploration. An engineered underfoot system delivers superior comfort and traction to tackle any terrain while providing stability to keep you progressing. Omni-Max is for those who are ready to take on the trail.

### UPPER

Mesh upper with synthetic overlays for added durability and support.

2062921 Men's 7 - 12, 13, 14, 15 2062922 Wides 7 - 12, 13, 14, 15

### MIDSOLE

Omni-Max<sup>™</sup> system: Using a TECHLITE<sup>™</sup> midsole, a specially designed heel and midfoot aids in creating a stable platform.

Deflection domes in the forefoot and heel reduce load impact for better comfort and rebound. Flex grooves in the forefoot provide flexibility and better push off.

NAVICFIT ADAPTTRAX

### OUTSOLE

Omni-GRIP<sup>™</sup> non-marking traction rubber.

9.9 oz. / 280 g

E







### FACET<sup>™</sup> 75 MID OUTDRY<sup>™</sup>

Trail escapes and hiking adventures await. We have you covered with a modern hiker delivering elevated comfort, protection and versatility.

### UPPER

Durable mesh with no sew overlays and TPU Midfoot support for extra protection. OutDry<sup>™</sup> waterproof, breathable construction. NAVIC FIT SYSTEM™ delivers a natural midfoot lock down.

2099731 Men's 7 - 12, 13, 14, 15

### MIDSOLE

TECHLITE<sup>™</sup> PLUSH is our Pinnacle max cushioning experience with a signature design. Delivers the smoothest transition and greater durability than any foam we have ever created. TPU Heel Clip for added Stability.

### OUTSOLE

ADAPT TRAX<sup>™</sup> outsole provides exceptional traction in wet and dry conditions. Hike Specific Traction with 5mm Lug Heights.

15.2 oz. / 430.8 g



010 • BLACK, LIGHT SAND C/O

TECHLITE PLUSH





012 • BLACK, RIVER BLUE

053 • GRAPHITE, OWL

# FACET<sup>™</sup> 75 OUTDRY<sup>™</sup>

Trail escapes and hiking adventures await. We have you covered with a modern hiker delivering elevated comfort, protection and versatility.

### UPPER

Durable mesh with no sew overlays and TPU Midfoot support for extra protection. OutDry<sup>™</sup> waterproof, breathable construction. NAVIC FIT SYSTEM™ delivers a natural midfoot lock down.

2099721 Men's 7 - 12, 13, 14, 15

278 • DARK STONE, BLACK

### MIDSOLE

TECHLITE<sup>™</sup> PLUSH is our Pinnacle max cushioning experience with a signature design. Delivers the smoothest transition and greater durability than any foam we have ever created. TPU Heel Clip for added Stability.

### OUTSOLE

ADAPT TRAX<sup>™</sup> outsole provides exceptional traction in wet and dry conditions. Hike Specific Traction with 5mm Lug Heights.

14.7 oz. / 416.5 g

19

### **S25** MEN'S TECHNICAL HIKE

# Columbia

091 • MOONSTONE,

RED OUARTZ

OMNI-MAX

**TECHLITE<sup>+</sup> NAVIC**FIT ADAPT**TRAX** 







091 • MOONSTONE, GRAPHITE

### ESCAPE THRIVE<sup>™</sup> TITANIUM<sup>™</sup> MID OUTDRY<sup>™</sup>

A disruptive modern hiker delivering Max cushioning, comfort, and visual protection. Improved traction via new adapt trax lug evolution.

UPPER Mixed modern materials deliver a lightweight

protective upper. NAVIC FIT SYSTEM<sup>™</sup> delivers a natural midfoot lock down.

No sew toe cap and heel cradle for added stability.

### 2130691 Men's 7 - 12, 13, 14, 15

### MIDSOLE

Omni-Max<sup>™</sup> Plus system: An engineered TECHLITE+<sup>™</sup> midsole cradles the heel for optimal balance while the deflection domes in the forefoot and heel absorb impact, working together to reduce stress on the foot.

Deep flex grooves in the forefoot offer enhanced motion allowing for a more efficient stride. Molded TECHLITE<sup>™</sup> Eco insole using 20% recycled content for long lasting support, cushioning and performance.

### OUTSOLE

ADAPT TRAX<sup>™</sup> outsole provides exceptional traction in wet and dry conditions.

12.4 oz. / 351 g



OMNI-MAX *TECHLITE<sup>+</sup>* NAVIC FIT ADAPT**TRAX** 



091 • MOONSTONE, WHITE

### **ESCAPE THRIVE<sup>™</sup> TITANIUM<sup>™</sup>**

A disruptive modern hiker delivering Max cushioning, comfort, and visual protection. Improved traction via new Adapt Trax lug evolution.

### UPPER

Modern materials deliver a deconstructed lightweight upper with no sew engineered stability. NAVIC FIT SYSTEM<sup>™</sup> delivers a natural midfoot lock down.

2130721 Men's 7 - 12, 13, 14, 15

### MIDSOLE

Omni-Max<sup>™</sup> Plus system: An engineered TECHLITE+<sup>™</sup> midsole cradles the heel for optimal balance while the deflection domes in the forefoot and heel absorb impact, working together to reduce stress on the foot.

Deep flex grooves in the forefoot offer enhanced motion allowing for a more efficient stride. Molded TECHLITE<sup>™</sup> Eco insole using 20% recycled content for long lasting support, cushioning and performance.

### OUTSOLE

ADAPT TRAX<sup>™</sup> outsole provides exceptional traction in wet and dry conditions.

10.8 oz. / 308 g







033 • TI GREY STEEL, DESERT SUN C/O

### GEOTERRA<sup>™</sup> OUTDRY<sup>™</sup>

Unleash your spirit of adventure and conquer the great outdoors with the Geoterra. Engineered to withstand the harshest terrains and providing unparalleled durability, comfort and performance, these boots are your steadfast companions on every adventure.

### UPPER

Combination of full grain leather and durable textile upper. Metal hardware.

NAVIC FIT SYSTEM<sup>™</sup> delivers a natural midfoot lock down.

2079121 Men's 7 - 12, 13, 14, 15

OutDry<sup>™</sup> waterproof, breathable construction. Rubber toe cap and heel for added protection and durability.

### MIDSOLE

VIBRAM® PU-like midsole compound for long lasting comfort.

Midfoot shank for torsional stability.

### OUTSOLE

TECHLITE<sup>+</sup>

VIBRAM<sup>®</sup> outsole provides the optimal balance of traction and durability for a responsive ride on unpredictable terrain.

21.7 oz. / 671 g

Ś E

ADAPT**TRAX** 



010 • + BLACK, TITANIUM II C/O



089 • + DARK GREY, BLACK C/O

### PEAKFREAK<sup>TM</sup> II MID OUTDRY<sup>TM</sup>

A technical Hiking style engineered with innovative technologies allowing you to adventure with limitless freedom and joy.

### UPPER

NAVIC FIT SYSTEM<sup>™</sup> delivers a natural midfoot lock down.

OutDry<sup>™</sup> waterproof, breathable construction. Seamless mesh delivers exceptional fit and support.

3D print provides lightweight stability.

2100691 Men's 7 - 12, 13, 14, 15 2100692 Wides 7 - 12, 13, 14, 15



NAVIC FIT

313 • + DEEP OLIVE, DESERT SUN

Laces are not waterproof.

### MIDSOLE

TECHLITE+<sup>™</sup> Single density foam midsole delivers a responsive underfoot cushioning experience while providing superior comfort and stability on the trail.

### OUTSOLE

ADAPT TRAX<sup>™</sup> outsole provides exceptional traction in wet and dry conditions. Hike Specific Traction with 5mm Lug Heights.

13.8 oz. / 392 g

### TECHLITE<sup>+</sup> NAVICFIT ADAPTTRAX









MIDSOLE

TECHLITE+<sup>™</sup> Single density foam midsole delivers a responsive underfoot cushioning experience while providing superior comfort and stability on the trail.

### OUTSOLE

ADAPT TRAX<sup>™</sup> outsole provides exceptional traction in wet and dry conditions. Hike Specific Traction with 5mm Lug Heights.

13.4 oz. / 380 g



091 • + MOONSTONE, RED QUARTZ

010 • BLACK, SPICE C/O

# 010 • + BLACK, SHARK C/O **PEAKFREAK<sup>™</sup> II OUTDRY<sup>™</sup>**

A technical Hiking style engineered with innovative technologies allowing you to adventure with limitless freedom and joy.

### UPPER

NAVIC FIT SYSTEM<sup>™</sup> delivers a natural midfoot lock down.

OutDry<sup>™</sup> waterproof, breathable construction. Seamless mesh delivers exceptional fit and support.

3D print provides lightweight stability.

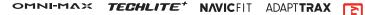
2100711 Men's 7 - 12, 13, 14, 15 2100712 Wides 7 - 12, 13, 14, 15















005 • + KETTLE, DARK SIENNA

PEAKFREAK RUSH<sup>™</sup> OUTDRY<sup>™</sup>

Serving the adventurist hiker seeking lightweight protective solutions delivering cushioning, comfort and visual protection.

### UPPER

NAVIC FIT SYSTEM<sup>™</sup> delivers a natural midfoot lock down.

Breathable mesh upper with no sew midfoot protection.

Added stability provided by navic fit and a full rand.

Rubber toe cap and heel for added protection and durability.

## 2108291 Men's 7 - 12, 13, 14, 15

2108292 Wides 7 - 12, 13, 14, 15



462 • + BLUE ECHO, BLACK

### MIDSOLE

Omni-Max<sup>™</sup> Plus system: An engineered TECHLITE+<sup>™</sup> midsole cradles the heel for optimal balance while the deflection domes in the forefoot and heel absorb impact, working together to reduce stress on the foot.

Deep flex grooves in the forefoot offer enhanced motion allowing for a more efficient stride. Molded TECHLITE<sup>™</sup> Eco insole using 20% recycled content for long lasting support, cushioning and performance.

### OUTSOLE

ADAPT TRAX<sup>™</sup> outsole provides exceptional traction in wet and dry conditions. 4 mm outsole lugs with angular front and rear orientations provide the optimal balance between traction and durability on multi-directional terrain.

13 oz. / 365 g









MIDSOLE

better push off.

OUTSOLE



Omni-Max<sup>™</sup> system: Using a TECHLITE<sup>™</sup> midsole, a specially designed heel and midfoot aids in

Deflection domes in the forefoot and heel reduce

Flex grooves in the forefoot provide flexibility and

load impact for better comfort and rebound.

Omni-GRIP<sup>™</sup> non-marking traction rubber.

creating a stable platform.



091 • + MOONSTONE, RIVER BLUE

033 • REY STEEL, RIVER BLUE

### **PEAKFREAK ROAM<sup>™</sup> WATERPROOF**

Serving the everyday adventurist seeking a lightweight and protective solution. Offering all day comfort, visual protection, and underfoot traction to handle the door to trails.

### UPPER

Durable mesh upper with protective leather cage, navic fit for a secure lockdown, and a toe and heel counter for added protection.



036 MONUMENT, RED QUARTZ

### HATANA<sup>™</sup> MAX OUTDRY<sup>™</sup>

Born from the desire to pick up and go the Hatana's DNA is anchored in performance. Delivering Hiking, Running or Scrambling utility for the diverse outdoor adventures that await.

### UPPER

NAVIC FIT SYSTEM<sup>™</sup> delivers a natural midfoot lock down.

Durable closed mesh with synthetic overlays and TPU Midfoot Structure for extra protection. OutDry<sup>™</sup> waterproof, breathable construction.

2107661 Men's 7 - 12, 13, 14, 15

### Laces are not waterproof.

### MIDSOLE

TECHLITE+<sup>™</sup> Single density foam midsole delivers a responsive underfoot cushioning experience while providing superior comfort and stability on the trail.

### OUTSOLE

ADAPT TRAX<sup>™</sup> outsole provides exceptional traction in wet and dry conditions.

14 oz. / 396 g





Omni-TECH<sup>™</sup> waterproof breathable construction.

2108301 Men's 7 - 12, 13, 14, 15



11.9 oz. / 340 g



# 125 SEA SALT, BLUE ECHO

### HATANA<sup>™</sup> BREATHE

Born from the desire to pick up and go the Hatana's DNA is anchored in performance. Delivering Hiking, Running or Scrambling utility for the diverse outdoor adventures that await.

### UPPER

Breathable open cell mesh with synthetic overlays and TPU Midfoot Structure for extra protection. NAVIC FIT SYSTEM<sup>™</sup> delivers a natural midfoot lock down.

1982291 Men's 7 - 12, 13, 14, 15

### MIDSOLE

TECHLITE<sup>+</sup>

TECHLITE+<sup>™</sup> Single density foam midsole delivers a responsive underfoot cushioning experience while providing superior comfort and stability on the trail.

22

### OUTSOLE

ADAPT TRAX<sup>™</sup> outsole provides exceptional traction in wet and dry conditions.

OMNI-TECH OMNI-MAX TECHLITE

14 oz. / 396 g

# **S25** MEN'S CLASSIC HIKE

Columbia

011 SHARK, RED QUARTZ



089 • + DARK GREY, RED QUARTZ

# NEWTON WANDER<sup>™</sup>

The perfect blend of heritage and contemporary, the Newton Wander combines classic design and materials with modern underfoot technology.

### UPPER

Waterproof suede upper with metal hardware. Omni-TECH<sup>™</sup> waterproof breathable construction.

### MIDSOLE

Omni-Max<sup>™</sup> system: Using a TECHLITE<sup>™</sup> midsole, a specially designed heel and midfoot aids in creating a stable platform.

2109441 Men's 7 - 12, 13, 14, 15 2109442 Wides 7 - 12, 13, 14, 15

**NEWTON WANDER<sup>™</sup> LTR** The perfect blend of heritage and contemporary,

the Newton Wander combines classic design and

materials with modern underfoot technology.

Waterproof leather upper with metal hardware.



231 • + CORDOVAN, SPICE

Deflection domes in the forefoot and heel reduce load impact for better comfort and rebound. Flex grooves in the forefoot provide flexibility and better push off.

TECHLITE™ Eco insole using 20% recycled content for long lasting comfort.

### OUTSOLE

Omni-GRIP<sup>™</sup> non-marking traction rubber.

ΟΜΝΙ-ΜΑΧ

15.5 oz. / 439 g

TECHLITE



012 • + BLACK, GRILL

UPPER



OMNI-TECH



Deflection domes in the forefoot and heel reduce load impact for better comfort and rebound. Flex grooves in the forefoot provide flexibility and better push off.

TECHLITE™ Eco insole using 20% recycled content for long lasting comfort.

### OUTSOLE

Omni-GRIP<sup>™</sup> non-marking traction rubber.



Omni-TECH<sup>™</sup> waterproof breathable construction. MIDSOLE Omni-Max<sup>™</sup> system: Using a TECHLITE<sup>™</sup> midsole, a specially designed heel and midfoot aids in creating a stable platform.

2126851 Men's 7 - 12, 13, 14, 15 2126852 Wides 7 - 12, 13, 14, 15

15.5 oz. / 439 g



231 • + CORDOVAN, RAW HONEY

NAVICFIT ADAPTTRAX



014 • + BLACK, CHARCOAL C/O

# 042 • + TI GREY STEEL, NAPA GREEN C/O







**CRESTWOOD<sup>™</sup> MID WATERPROOF** 

A lightweight and durable waterproof shoe designed for multiple activities on the trail.

### UPPER

Combination upper featuring leather, mesh and webbing. Omni-TECH<sup>™</sup> waterproof breathable construction.

2100641 Men's 7 - 12, 13, 14, 15, 16, 17

2100642 Wides 7 - 12, 13, 14, 15, 16





### MIDSOLE

TECHLITE<sup>™</sup> lightweight midsole for long lasting comfort, superior cushioning, and high energy return.

### OUTSOLE

Omni-GRIP<sup>™</sup> non-marking traction rubber.

14.5 oz. / 412 g

TECHLITE



013 • + BLACK, COLUMBIA GREY C/O

# 255 • + MUD, SQUASH

### **CRESTWOOD<sup>™</sup> WATERPROOF**

A lightweight and durable shoe designed for multiple activities on the trail.

### UPPER

Combination upper featuring leather, mesh and webbing.

 $\mathsf{Omni}\text{-}\mathsf{TECH}^{\scriptscriptstyle\mathsf{M}} \text{ waterproof breathable construction}.$ 2100651 Men's 7 - 12, 13, 14, 15, 16, 17

2100652 Wides 7 - 12, 13, 14, 15, 16



OMNI-TECH

271 • + ANCIENT FOSSIL, SHARK C/O

### MIDSOLE

TECHLITE<sup>™</sup> lightweight midsole for long lasting comfort, superior cushioning, and high energy return.

### OUTSOLE

Omni-GRIP<sup>™</sup> non-marking traction rubber.

12.6 oz. / 360 g





011 • + SHARK, COLUMBIA GREY C/O







### MIDSOLE

TECHLITE<sup>™</sup> lightweight midsole for long lasting comfort, superior cushioning, and high energy return.

### OUTSOLE

Omni-GRIP<sup>™</sup> non-marking traction rubber.

12.3 oz. / 350 g



**CRESTWOOD**<sup>™</sup>

A lightweight and durable shoe designed for multiple activities on the trail.

### UPPER

Combination upper featuring leather, mesh and webbing.

1781181 Men's 7 - 12, 13, 14, 15, 16, 17 **1781182** Wides 7 - 12, 13, 14, 15, 16





023 • + CITY GREY, SAVORY C/O

### STRATA TRAIL<sup>™</sup> MID WP

A lightweight and durable shoe designed for multiple activities on the trail.

### UPPER

Omni-TECH<sup>™</sup> waterproof breathable construction. Synthetic leather overlays provide protection and a natural lock down. Mesh and suede upper provides exceptional fit

and support. 2076861 Men's 7 - 12, 13, 14, 15

2076862 Wides 7 - 12, 13, 14, 15



255 • + MUD, DESERT SUN C/O

Gusseted tongue keeps the debris out.

### MIDSOLE

TECHLITE<sup>™</sup> lightweight midsole for long lasting comfort, superior cushioning, and high energy return.

OUTSOLE

Omni-GRIP<sup>™</sup> non-marking traction rubber.

13 oz. / 368 g

### OMNI-TECH TECHLITE



**010 • +** BLACK, ELK C/O

# STRATA TRAIL<sup>™</sup> LOW WP

A lightweight and durable shoe designed for multiple activities on the trail.

### UPPER

Omni-TECH<sup>™</sup> waterproof breathable construction. Synthetic leather overlays provide protection and a natural lock down.

Mesh and suede upper provides exceptional fit and support.

2076891 Men's 7 - 12, 13, 14, 15 2076892 Wides 7 - 12, 13, 14, 15



231 • + CORDOVAN, GOLDEN YELLOW C/O

Gusseted tongue keeps the debris out.

### MIDSOLE

TECHLITE<sup>™</sup> lightweight midsole for long lasting comfort, superior cushioning, and high energy return.

### OUTSOLE

Omni-GRIP<sup>™</sup> non-marking traction rubber.

12.5 oz. / 354 g

TECHLITE



224 • + CAMEL BROWN, MOUNTAIN RED





033 • + TI GREY STEEL, MOUNTAIN RED C/O

# STRATA TRAIL<sup>™</sup> LOW

A lightweight and durable shoe designed for multiple activities on the trail.

### UPPER

Synthetic leather overlays provide protection and a nátural lock down.

Mesh and suede upper provides exceptional fit and support.

2101351 Men's 7 - 12, 13, 14, 15 2101352 Wides 7 - 12, 13, 14, 15 Gusseted tongue keeps the debris out.

### MIDSOLE

TECHLITE<sup>™</sup> lightweight midsole for long lasting comfort, superior cushioning, and high energy return.

### OUTSOLE

Omni-GRIP<sup>™</sup> non-marking traction rubber.

11 oz. / 312 g







24







089 • + DARK GREY, CLOUDBURST C/O





221 • + TUSK, SHARK





TECHLITE<sup>™</sup> lightweight midsole for long lasting comfort, superior cushioning, and high energy return.

OUTSOLE

Omni-GRIP<sup>™</sup> non-marking traction rubber.

13.1 oz. / 371 g

### OMNI-TECH TECHLITE



313 • DEEP OLIVE, CLOUDBURST

011 • SHARK, TI GREY STEEL C/O

UPPER

### FIRECAMP<sup>™</sup> III WATERPROOF

**TRANSVERSE<sup>™</sup> HIKE WATERPROOF** 

A durable waterproof hiker that delivers great traction and comfort.

Leather and mesh upper with metal hardware.

A lightweight and durable waterproof shoe designed for multiple activities on the trail.

UPPER Textile upper with ripstop toe and heel cap for

extra protection.  $\mathsf{Omni}^{\text{-}}\mathsf{TECH}^{\scriptscriptstyle{\mathsf{M}}} \text{ waterproof breathable construction}.$ 

2099751 Men's 7 - 12, 13, 14, 15

### MIDSOLE

TECHLITE<sup>™</sup> lightweight midsole for long lasting comfort, superior cushioning, and high energy return.

OUTSOLE

Omni-GRIP<sup>™</sup> non-marking traction rubber.

13.5 oz. / 382 g

TECHLITE



010 • BLACK, STEAM C/O

089 • DARK GREY, GOLDEN YELLOW C/O

**FIRECAMP<sup>™</sup> REMESH** Simple lightweight multisport shoe that will keep you comfortable all day.

### UPPER

toe and heel cap for protection. 1826981 Men's 7 - 12, 13, 14, 15

Mesh upper with webbing overlays and synthetic

MIDSOLE

TECHLITE<sup>™</sup> lightweight midsole for long lasting comfort, superior cushioning, and high energy return.

OUTSOLE Omni-GRIP<sup>™</sup> non-marking traction rubber.

11.8 oz. / 333 g

# S25 MEN'S TRAIL RUN

♥Columbia

TECHLITE\* NAVICFIT ADAPTTRAX

25



010 • BLACK, SEA SALT

### **KONOS RUSH**<sup>™</sup>

Our lightest trail runner offers a responsive cushioned experience for chasing FKT's.



A breathable mesh upper with specific engineered zones of support. Haptic printed heel and toe cap for additional

lightweight protection. NAVIC FIT SYSTEM<sup>™</sup> delivers a natural midfoot

lock down.

2108321 Men's 7 - 12, 13, 14, 15

### MIDSOLE

TECHLITE+<sup>™</sup> midsole delivers a responsive experience. The design provides optimal flexibility in the Forefoot delivering an efficient stride. Molded TECHLITE<sup>™</sup> Eco insole using 20% recycled content for long lasting support, cushioning and performance.

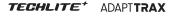
### OUTSOLE

ADAPT TRAX<sup>™</sup> outsole provides exceptional traction in wet and dry conditions.

9.7 oz. / 272 g













### VOYAGER FLX PCT<sup>™</sup>

The voyager is intended to deliver on-trail protection, flexibility, comfort and traction but for the street and everyday adventures.

### UPPER

Omni-SHIELD<sup>™</sup> water and stain resistant treatment. Mixed mesh and TPU overlays with water resistance technology.

2109401 Men's 7 - 12, 13, 14, 15



TECHLITE+<sup>™</sup> Single density foam midsole delivers a responsive underfoot cushioning experience while providing superior comfort and stability on the trail.

### OUTSOLE

ADAPT TRAX<sup>™</sup> outsole provides exceptional traction in wet and dry conditions. Articulated tooling delivers increased flexibility and traction on a variety of surfaces.

9.5 oz. / 270 g

### **TECHLITE**<sup>+</sup> ADAPT**TRAX**





125 • SEA SALT, LIGHT SAND



VOYAGER FLX<sup>TM</sup>

UPPER

in key areas.



MIDSOLE TECHLITE+<sup>™</sup> Single density foam midsole delivers a responsive underfoot cushioning experience while providing superior comfort and stability on the trail.

### OUTSOLE

ADAPT TRAX<sup>™</sup> outsole provides exceptional traction in wet and dry conditions. Articulated tooling delivers increased flexibility and traction on a variety of surfaces.

9.2 oz. / 262 g

### TECHLITE\* NAVICFIT ADAPT**TRAX**

# MONTRAIL<sup>™</sup> TRINITY<sup>™</sup> AG II

The voyager is intended to deliver on-trail

the street and everyday adventures.

2109391 Men's 7 - 12, 13, 14, 15

protection, flexibility, comfort and traction but for

Mixed modern materials with stretch and stability

lightweight responsive experience for racing or fast paced trail adventures. Tested in the wild and validated by our athletes. The Adaptive Guidance plate technology optimize energy return and forward momentum so you can run faster, not

Lightweight Breathable Mesh with asymmetrical lacing.

Haptic print delivers additional lightweight stability. NAVIC FIT SYSTEM<sup>™</sup> delivers a natural midfoot lock down

2062671 Men's 7 - 12, 13

### MIDSOLE

TECHLITE+™ Dual-density midsole system delivers responsive cushioning and stability without sacrificing comfort.

Adaptive Guidance Pebax® Plate delivers multidirectional stability and forward propulsion. Total Ride Hts:32mm heel/24mm Forefoot. Molded TECHLITE™ Eco insole using 20% recycled content for long lasting support, cushioning and performance.

### OUTSOLE

ADAPT TRAX<sup>™</sup> outsole provides exceptional traction in wet and dry conditions. Run Specific Traction with 4mm Lug Heights.

9.8 oz. / 278 a

### TECHLITE PLUSH NAVICFIT ADAPT**TRAX**

# MONTRAIL<sup>™</sup> TRINITY<sup>™</sup> MX

Our pinnacle trail running shoe engineered to keep you on the trails longer. The MX delivers our highest level of PLUSH cushioning, Traction and Protection designed for a wide range of trail running activities.

### UPPER

Seamless mesh with asymmetrical lacing provides exceptional fit and support.

Haptic print delivers additional lightweight stability. NAVIC FIT SYSTEM<sup>™</sup> delivers a natural midfoot lock down.

### MIDSOLE

TECHLITE<sup>™</sup> PLUSH is our Pinnacle max cushioning experience with a signature design.

2027131 Men's 7 - 12, 13

Delivers the smoothest transition and greater durability than any foam we have ever created. TPU Heel Clip for added Stability. Total Ride Hts:36mm heel/28mm Forefoot.

Rocker geometry creates seamless forward momentum.

Molded TECHLITE™ Eco insole using 20% recycled content for long lasting support, cushioning and performance.

### OUTSOLE

ADAPT TRAX<sup>™</sup> outsole provides exceptional traction in wet and dry conditions. Run Specific Traction with 5mm Lug Heights.



010 • RI ACK, WHITE

MEN'S TRAIL RUN 26





Our Pinnacle Trail shoe for Runners seeking a



ομη-μαχ TECHLITE





011 • SHARK, BLACK

### **TERRASTRIDE<sup>™</sup> CRZ**

Created for the dynamic active for a 365 day wearable sneaker that can be worn for urban exploration, travel, and is commute ready. All day versatile sneaker that is comfort rooted and wearable.

### UPPER

Mixed material upper with suede details for a lifestyle aesthetic.

Traditional laces for a seamless fit.

2115081 Men's 7 - 12, 13, 14, 15

### MIDSOLE

Omni-Max<sup>™</sup> Plus system: An engineered TECHLITE+<sup>™</sup> midsole cradles the heel for optimal balance while the deflection domes in the forefoot and heel absorb impact, working together to reduce stress on the foot.

Deep flex grooves in the forefoot offer enhanced motion allowing for a more efficient stride. TECHLITE™ Eco insole using 20% recycled content for long lasting comfort.

### OUTSOLE

Omni-GRIP<sup>™</sup> non-marking traction rubber.

10.6 oz. / 300 g



013 • BLACK, TITANIUM II C/O

081 • DOVE, STRATUS

### **DRAINMAKER<sup>™</sup> XTR**

The DRAINMAKER XTR is a water performance shoe that's lightweight & quick drying. It has superior water venting and rubber lugs that are micro-siped for surefooted traction.

### UPPER

Nix of synthetic, mesh and webbing to provide a secure yet breathable and drain-able upper for all your water activities.

2063431 Men's 7 - 12, 13, 14, 15



336 • CLOUDBURST, NAPA GREEN C/O

### MIDSOLE

Omni-GRIP<sup>™</sup> LT is our newest innovation to deliver incredible comfort to your outdoor adventure. Omni-GRIP<sup>™</sup> LT is a combination of step in comfort and reduced weight.

Multiple drainage ports that flow from inside the shoe to the outside for superior drainage.

### OUTSOLE

Omni-GRIP<sup>™</sup> LT along with added rubber with micro-siping in high traction areas for superior traction.

10.2 oz. / 288 g







100 • WHITE, BLACK

### **TERRASTRIDE<sup>™</sup> ARO**

Created for the everyday enthusiast for an easy to wear sneaker. Provides intentional breathability and step in comfort for exploration.

### UPPER

Engineered mesh upper for comfort and breathability.

Dynamic webbing for a lifestyle aesthetic. Lace for a secure fit.

### MIDSOLE

Molded TECHLITE<sup>™</sup> Eco insole using 20% recycled content for long lasting support, cushioning and performance.

2115301 Men's 7 - 12, 13, 14, 15

Omni-GRIP<sup>™</sup> LT is our newest innovation to deliver incredible comfort to your outdoor adventure. Omni-GRIP<sup>™</sup> LT is a combination of step in comfort and reduced weight.

Multiple open ports that flow from inside the shoe to the outside for superior breathability.

### OUTSOLE

Omni-GRIP<sup>™</sup> LT along with added rubber with micro-siping in high traction areas for superior traction.

10.7 oz. / 304 g









010 • BLACK, CITY GREY

### **TERRASTRIDE<sup>™</sup> SLC**

Created for the everyday enthusiast for an easy to wear sneaker. Provides intentional breathability and step in comfort for exploration.

### UPPER

Easy on and off engineered knitted upper for a seamless slip on.

### Intentional pull tabs for easy on and off.

### MIDSOLE

Molded TECHLITE™ Eco insole using 20% recycled content for long lasting support, cushioning and performance.

2115071 Men's 7 - 12, 13, 14, 15

Omni-GRIP<sup>™</sup> LT is our newest innovation to deliver incredible comfort to your outdoor adventure. Omni-GRIP™ LT is a combination of step in comfort and reduced weight.

Multiple open ports that flow from inside the shoe to the outside for superior breathability.

TECHLITE

### OUTSOLE

ομνι-μαχ

Omni-GRIP™ LT along with added rubber with micro-siping in high traction areas for superior traction.

10.4 oz. / 294 g





278 • + DARK STONE, STORM C/O

### **BENSON**<sup>TM</sup>

Inspired by the shape of a pinecone Omni-Max is the ultimate shoe for your outdoor exploration. An engineered underfoot system delivers superior comfort and traction to tackle any terrain while providing stability to keep you progressing. Omni-Max is for those who are ready to take on the trail.

### UPPER

Omni-SHIELD<sup>™</sup> water and stain resistant treatment. Breathable multi-mesh materials with suede overlays for added protection.

2077141 Men's 7 - 12, 13, 14, 15 2077142 Wides 7 - 12, 13, 14, 15

### MIDSOLE

Omni-Max<sup>™</sup> system: Using a TECHLITE<sup>™</sup> midsole, a specially designed heel and midfoot aids in creating a stable platform.

Deflection domes in the forefoot and heel reduce load impact for better comfort and rebound. Flex grooves in the forefoot provide flexibility and better push off.

### OUTSOLE

Omni-GRIP™ non-marking traction rubber.

13.6 oz. / 386.2 g

### OMNI-MAX TECHLITE







008 • STRATUS, GRILL

### **BENSON CRZ<sup>™</sup>**

Grab the Benson CRZ™ on the way to your next daily adventure. In the city, or on the trails the Omni-Max<sup>™</sup> technology provides stability, comfort, and traction. Which ensures you can enjoy the outdoors longer.

### UPPER

Breathable mesh upper, with a synthetic overlay midfoot piece to ensure you are locked in and supported all day long.

2108791 Men's 7 - 12, 13, 14, 15

### MIDSOLE

Omni-Max<sup>™</sup> system: Using a TECHLITE<sup>™</sup> midsole, a specially designed heel and midfoot aids in creating a stable platform.

Deflection domes in the forefoot and heel reduce load impact for better comfort and rebound. Flex grooves in the forefoot provide flexibility and

better push off.

TECHLITE™ Eco insole using 20% recycled content for long lasting comfort.

### OUTSOLE

Omni-GRIP™ non-marking traction rubber.

9.4 oz. / 269 g





010 • BLACK, DARK GREY C/O

### LANDROAMER<sup>™</sup> EXPLORER WP

The LANDROAMER is the perfect upgrade to your outdoor adventures and embodies that adventurous spirit. It's rugged, protective, flexible and more sustainable.

UPPER

Full-grain leather upper with rugged hardware and woven pull tabs as well as Omni-TECH<sup>™</sup> waterproof breathable construction.

MIDSOLE TECHLITE Live.™

2100911 Men's 7 - 12, 13, 14, 15

Our new cushioning is a proprietary compound that delivers high performance underfoot while supporting sustainability.

Derived from 50% or more bio based materials, it delivers lightweight cushioning and durability all with an eye to circularity.

### OUTSOLE

Omni-GRIP<sup>™</sup> non-marking traction rubber. Molded rubber outsole, rubber wrapped heel.

14.1 oz. / 400 g

### TECHLITE LIVE



200 •

SPRESSO II, WARP RED

010 • BLACK, CANYON SUN C/O

### LANDROAMER<sup>™</sup> SCOUT NB

The LANDROAMER is the perfect upgrade to your outdoor adventures and embodies that adventurous spirit. It's rugged, protective, flexible and more sustainable.

**UPPER** Nubuck Leather.

**MIDSOLE** TECHLITE Live.™

2077391 Men's 7 - 12, 13, 14, 15

Our new cushioning is a proprietary compound that delivers high performance underfoot while supporting sustainability.

Derived from 50% or more bio based materials, it delivers lightweight cushioning and durability all with an eye to circularity.

### OUTSOLE

Omni-GRIP<sup>™</sup> non-marking traction rubber. Molded rubber outsole, rubber wrapped heel.

TECHLITE LIVE

12.8 oz. / 364 g



012 • BLACK, BLACK

252 WET SAND, CANYON SUN C/O

### LANDROAMER<sup>™</sup> TRAILRIDER

Built for hitting the trails when out on your adventures. The one shoe you can take for hiking, biking or commuting. Trusted traction and outdoor style that says Columbia.

### UPPER

 $\mathsf{Omni}\text{-}\mathsf{SHIELD}^{\bowtie}$  water and stain resistant treatment. Mixed materials of textile, leather and rubber with reflective details.

Elastic lace holder and pull tab.

2079061 Men's 7 - 12, 13, 14, 15

### MIDSOLE

TECHLITE Live.™

Our new cushioning is a proprietary compound that delivers high performance underfoot while supporting sustainability.

Derived from 50% or more bio based materials, it delivers lightweight cushioning and durability all with an eye to circularity.

### OUTSOLE

 $\mathsf{Omni}\text{-}\mathsf{GRIP}^{\scriptscriptstyle\mathsf{TM}} \text{ non-marking traction rubber}.$ 

10.2 oz. / 289.2 g



### OMNI-TECH TECHLITE ADAPTTRAX



010 • BLACK, TI GREY STEEL C/O

### **PORTLANDER**<sup>™</sup>

When the seasons shift and you need more protection and comfort for what lies ahead grab the Portlander™ and step into the day with confidence. From your commute in the city to the weekend adventure out of town the Portlander has the versatility, comfort and performance to handle the journey.

### UPPER

Omni-TECH<sup>™</sup> waterproof breathable construction. Waterproof textile upper with nubuck overlays and no sew underlays.

2078951 Men's 7 - 12, 13, 14, 15

Molded midfoot and collar.

A crafted pattern split detail on heel for additional comfort.

### MIDSOLE

TECHLITE<sup>™</sup> lightweight midsole for long lasting comfort, superior cushioning, and high energy return.

### OUTSOLE

ADAPT TRAX<sup>™</sup> outsole provides exceptional traction in wet and dry conditions.

15.3 oz. / 434.4 g





287 • BARK, DESERT SUN C/O

010 • BLACK, SHARK C/O

### **FAIRBANKS<sup>™</sup> MID**

Roam the city and trail in style and comfort.

### UPPER

Waterproof textile with suede collar and heel. Scratch rubber toe cap. Omni-TECH<sup>™</sup> waterproof breathable construction.

Outdoor meets street style in this low cut version

Mesh upper with suede heel cap and webbing

2100881 Men's 7 - 12, 13, 14, 15

MIDSOLE

TECHLITE<sup>™</sup> lightweight midsole for long lasting comfort, superior cushioning, and high energy return

### OUTSOLE

Omni-GRIP<sup>™</sup> non-marking traction rubber.

15 oz. / 425 g

### TECHLITE

# 054 • RAPHITE, BLACK



**FAIRBANKS<sup>™</sup> LOW** 



313 • DEEP OLIVE, DESERT SUN

### MIDSOLE

TECHLITE<sup>™</sup> lightweight midsole for long lasting comfort, superior cushioning, and high energy return.

OUTSOLE Omni-GRIP<sup>™</sup> non-marking traction rubber.

10.9 oz. / 308.8 g

### OMNI-MAX TECHLITE





Omni-Max<sup>™</sup> system: Using a TECHLITE<sup>™</sup> midsole, a specially designed heel and midfoot aids in creating a stable platform.

Deflection domes in the forefoot and heel reduce load impact for better comfort and rebound. Flex grooves in the forefoot provide flexibility and better push off.

OUTSOLE

Omni-GRIP™ non-marking traction rubber.

CARDBOARD HANGER 9.2 oz. / 262 g



010 • BLACK, CITY GREY

of the Fairbanks.

UPPER

eyelets.



# KONOS<sup>™</sup> HIKER 3-STRAP

1826371 Men's 7 - 12, 13, 14, 15

Inspired by the shape of a pinecone, Konos is the ultimate sandal for your outdoor exploration. An engineered Omni-Max™ underfoot system delivers superior comfort and traction to tackle any terrain while providing stability to keep you progressing.

### UPPER

Suede and synthetic leather with three hook and loop closure straps for adjustable fit.

### MIDSOLE

Antimicrobial treatment on footbed.

2121571 Men's 7 - 15, Full Sizes Only





258 • FUNGI, CLEAR WATER

# KONOS<sup>™</sup> HIKER 2-STRAP

Inspired by the shape of a pinecone, Konos is the ultimate sandal for your outdoor exploration. An engineered Omni-Max™ underfoot system delivers superior comfort and traction to tackle any terrain while providing stability to keep you progressing.

### UPPER

010 • BLACK, GRILL

Suede and synthetic leather with two hook and loop closure straps for adjustable fit.

### MIDSOLE

010 • BLACK, WHITE

UPPER

MIDSOLE

Antimicrobial treatment on footbed.

**KONOS GLOBETROT**<sup>™</sup>

Antimicrobial treatment on footbed. 2126931 Men's 7 - 15, Full Sizes Only

Inspired by the shape of a pinecone, Konos is the ultimate sandal for your outdoor exploration. An engineered Omni-Max™ underfoot system delivers superior comfort and traction to tackle any terrain

while providing stability to keep you progressing.

Webbing sandal with 3 adjustable hook and loop

2121561 Men's 7 - 15, Full Sizes Only

Omni-Max<sup>™</sup> system: Using a TECHLITE<sup>™</sup> midsole, a specially designed heel and midfoot aids in creating a stable platform.

Deflection domes in the forefoot and heel reduce load impact for better comfort and rebound. Flex grooves in the forefoot provide flexibility and better push off.

### OUTSOLE

Omni-GRIP<sup>™</sup> non-marking traction rubber.

Omni-Max<sup>™</sup> system: Using a TECHLITE<sup>™</sup> midsole, a specially designed heel and midfoot aids in

Deflection domes in the forefoot and heel reduce

Flex grooves in the forefoot provide flexibility and

CARDBOARD HANGER 8 oz. / 226 g

load impact for better comfort and rebound.

Omni-GRIP<sup>™</sup> non-marking traction rubber.

CARDBOARD HANGER 9.2 oz. / 262 g

OMNI-MAX TECHLITE



231 • CORDOVAN, BLACK







straps for the perfect fit.

010 • BLACK, CHARCOAL

# 231 • CORDOVAN, KETTLE

### PEAKFREAK ROAM<sup>™</sup> SANDAL

Serving the everyday adventurist seeking a lightweight and easy to wear sandal. A go to option for exploration and camping.

UPPER

Adjustable two strap hook and loop for a seamless fit.

Stretched heel for a comfort fit.

2108771 Men's 7 - 15, Full Sizes Only





creating a stable platform.

better push off.

OUTSOLE



### MIDSOLE

Omni-GRIP™ LT is our newest innovation to deliver incredible comfort to your outdoor adventure. Omni-GRIP<sup>™</sup> LT is a combination of step in comfort and reduced weight.

OUTSOLE

Lightweight ground contact EVA for traction and comfort.

CARDBOARD HANGER 7.5 oz. / 212 g





010 • BLACK, OXFORD TAN



### PEAKFREAK ROAM<sup>™</sup> SLIDE

Serving the everyday adventurist seeking a lightweight and easy to wear slide. A go to option for exploration and camping.

### LIPPER

One strap slide on for easy on and off. Buckle for a tasteful lifestyle detail.

2108781 Men's 7 - 15, Full Sizes Only

### MIDSOLE

Omni-GRIP<sup>™</sup> LT is our newest innovation to deliver incredible comfort to your outdoor adventure. Omni-GRIP™ LT is a combination of step in comfort and reduced weight.

### OUTSOLE

Lightweight ground contact EVA for traction and comfort.

CARDBOARD HANGER 7.5 oz. / 214 g



462 • BLUE ECHO, BLACK











011 • SHARK, NAPA GREEN C/O

### **CREEKSIDER**<sup>™</sup>

The CREEKSIDER is a lightweight, AND comfortable adventure shoe with great traction and drainage. It's easy-on and comfortable for a day at the beach or weekend at the lake.

### UPPER

Omni-GRIP™ LT is a combination of step in comfort and reduced weight.

There's a frosted TPU strap that can be pivoted forward for easy on, or flipped back for a more secure fit.

2063451 Men's 7 - 14, Full Sizes Only

### MIDSOLE

Omni-GRIP<sup>™</sup> LT is our newest innovation to deliver incredible comfort to your outdoor adventure. Omni-GRIP<sup>™</sup> LT is a combination of step in comfort and reduced weight.

### OUTSOLE

Omni-GRIP<sup>™</sup> LT is our newest outsole technology where we deliver performance traction minus the weight of traditional rubber soles.

Saves over 50% of the weight of traditional rubber while delivering incredible traction for every step you take.

Aggressive lugs for multi-surface traction.

PLASTIC HANGER 8.6 oz. / 245 g





# **THRIVE<sup>™</sup> REVIVE**

Exceptional comfort slide that is easy on & off for post activity revival. Delivers Omni-GRIP™ LT newest innovation for cushioning for underfoot comfort and traction. The ultimate recovery slide post run, hike, backpacking or to simply wear around a campfire.

### UPPER

Easy on & off one piece strap with breathable windows.

2027291 Men's 7 - 15, Full Sizes Only





278 • DARK STONE, DARK STONE C/O

### MIDSOLE

Omni-GRIP™ LT is our newest innovation to deliver incredible comfort to your outdoor adventure. Omni-GRIP<sup>™</sup> LT is a combination of step in comfort and reduced weight.

### OUTSOLE

Lightweight ground contact EVA for traction and comfort.

PLASTIC HANGER 9.1 oz. / 257 g



462 • BLUE ECHO, BLUE ECHO



All around purposefully lightweight flip for all day wear. Delivers Omni-Grip<sup>™</sup> LT newest innovation for cushioning for underfoot comfort and traction.

### UPPER

011 • SHARK, SHARK C/O

Seamless easy on strap with comfort cues.

### MIDSOLE

Omni-GRIP™ LT is our newest innovation to deliver incredible comfort to your outdoor adventure.

2068361 Men's 7 - 14, Full Sizes Only

Omni-GRIP™ LT is a combination of step in comfort and reduced weight.

Midsole sidewalls inspired from the Omni-Max™ Hike and their distinctive visual language. Textured footbed for visual comfort.

### OUTSOLE

Lightweight ground contact EVA for traction and comfort.

Outsole tethers to Omni-Max<sup>™</sup> pinecone design.

CARDBOARD HANGER 5.7 oz. / 160.6 g









# **CASTBACK<sup>™</sup> TC PFG<sup>™</sup>**

Premium and performance built to wear well on and off the boat.

### UPPER

Blood 'n Guts<sup>™</sup> water and stain resistant treatment. NAVIC FIT SYSTEM<sup>™</sup> delivers a natural midfoot lock down

Rich mix of premium materials for an elevated look and feel.

Collapsible heel for an easy-on comfortable experience.

2079411 Men's 7 - 12, 13, 14, 15

### MIDSOLE

Omni-Max<sup>™</sup> Plus system: An engineered TECHLITE+<sup>™</sup> midsole cradles the heel for optimal balance while the deflection domes in the forefoot and heel absorb impact, working together to reduce stress on the foot.

Deep flex grooves in the forefoot offer enhanced motion allowing for a more efficient stride.

### OUTSOLE

OMNI-MAX

Grippy razor sipings on the rubber outsole for the best on-boat performance.

9.6 oz. / 272 g

NAVICFIT



031 • + CIRRUS GREY, SUNSET RED C/O

### **CASTBACK<sup>™</sup> PFG**

Inspired by the shape of a pinecone, Omni-Max<sup>™</sup> is the ultimate shoe for your outdoor exploration. An engineered underfoot system delivers superior comfort and traction you need to tackle any terrain while providing stability to keep you progressing. Omni-Max™ is made to take on the boat to perform.

### UPPER

An all around performance upper with mixed material mesh for breathability. NAVIC FIT SYSTEM<sup>™</sup> delivers a natural midfoot

lock down.

2063102 Wides 7 - 12, 13, 14, 15

Omni-Max<sup>™</sup>: Using a TECHLITE<sup>™</sup> midsole, a specially designed heel and midfoot aids in creating a stable platform.

Deflection domes in the forefoot and heel reduce load impact for better comfort and rebound. Flex grooves in the forefoot provide flexibility and better push off.

### OUTSOLE

Grippy razor sipings on the rubber outsole for the best on-boat performance.

10.7 oz. / 302.2 g









255 • + MUD. OXFORD TAN

### BAHAMA X RELAXED<sup>™</sup>

Re-imagined Bahama updated with better drainage and comfort for all your PFG adventures.

### UPPER

Blood 'n Guts<sup>™</sup> water and stain resistant treatment. A mix of leather and canvas with a collapsible heel and elastic laces for an easy on, comfortable and secure fit.

2108491 Men's 7 - 12, 13, 14, 15 2108492 Wides 7 - 12, 13, 14, 15

### MIDSOLE

Omni-GRIP<sup>™</sup> LT is our newest innovation to deliver incredible comfort to your outdoor adventure. Omni-GRIP  ${}^{\scriptscriptstyle \rm T\!M}$  LT is a combination of step in comfort and reduced weight.

Multiple drainage ports that flow from inside the shoe to the outside for superior drainage.

### OUTSOLE

Omni-GRIP<sup>™</sup> non-marking wet grip outsole with razor siping.

PLASTIC HANGER 10.6 oz. / 300 g





# Drainage ports for on boat water drainage.

2063101 Men's 7 - 12, 13, 14, 15

466 • + NOCTURNAL, DUSTY ORANGE C/O

Blood 'n  $\mathsf{Guts}^{\scriptscriptstyle\mathsf{TM}}$  water and stain resistant treatment.

TECHLITE

### MIDSOLE



**BOATSIDE<sup>™</sup> RELAXED PFG** The BOATSIDE has a relaxed fit and a thick

aesthetic to compliment the PFG lifestyle.

foam cushioned OMNI-GRIP LT midsole/outsole

Relaxed fit for enhanced comfort and easy off and

Mix of textile, synthetic, leather and elastic laces for dressed up, but relaxed look.

that provides a very comfortable feel and fresh



Collapsible heel.

UPPER

on







# 012 • + BLACK, SHARK



Omni-GRIP<sup>™</sup> LT is our newest innovation to deliver incredible comfort to your outdoor adventure.  $\mathsf{Omni}\text{-}\mathsf{GRIP}^{\scriptscriptstyle\mathsf{M}}\operatorname{LT}\ \text{is a combination of step in comfort}$ and reduced weight.

### OUTSOLE

Omni-GRIP<sup>™</sup> LT is our newest outsole technology where we deliver performance traction minus the weight of traditional rubber soles.

Saves over 50% of the weight of traditional rubber while delivering incredible traction for every step you take.

PFG specific traction pattern and design.

PLASTIC HANGER 7 oz. / 198 g





2063071 Men's 7 - 15, Full Sizes Only

029 • + TI TITANIUM, ANCIENT FOSSIL

271 • + ANCIENT FOSSIL, CYPRESS

### **BOATSIDE<sup>™</sup> PFG**

The Boatside has a relaxed fit and a thick foam cushioned Midsole Omni-GRIP™ LT midsole/ outsole that provides a very comfortable feel and fresh aesthetic to compliment the PFG lifestyle.

### UPPER

Relaxed fit for enhanced comfort and easy off and on.

Mix of Canvas and suede upper for a casual look and relaxed feel.

### MIDSOLE

Omni-GRIP™ LT is our newest innovation to deliver incredible comfort to your outdoor adventure.

2077331 Men's 7 - 15, Full Sizes Only 2077332 Wides 7 - 14, Full Sizes Only



508 • + BLUEBELL, LEMON WASH

Omni-GRIP<sup>™</sup> LT is a combination of step in comfort and reduced weight.

### OUTSOLE

Omni-GRIP™ LT is our newest outsole technology where we deliver performance traction minus the weight of traditional rubber soles.

Saves over 50% of the weight of traditional rubber while delivering incredible traction for every step you take.

PFG specific traction pattern and design.

HANGER IN BOX 7.2 oz. / 204 g



033 • TI GREY STEEL, MOUNTAIN RED

398 • STONE GREEN, RED QUARTZ







088 • STEAM, WILD FUCHSIA

# 433 • MOUNTAIN BLUE, WHITE

# YOUTH PEAKFREAK RUSH<sup>™</sup> WATERPROOF MIDSOLE

Serving the adventurist kid seeking lightweight protective solutions delivering cushioning, comfort and visual protection.

#### UPPER

Mesh upper with leather midfoot cage structure for ultimate protection.

Navic fit webbing detail for a secure lockdown. Heel and toe cap for added durability.

2108271 Youth 4.5, 1 - 7, Full Sizes Only





695 • PINK ICE, SATIN PINK C/O

# YOUTH KONOS<sup>™</sup> LOW

Inspired by the shape of a pinecone Omni-Max is the ultimate shoe for your outdoor exploration. An engineered underfoot system delivers superior comfort and traction to tackle any terrain while providing stability to keep you progressing. Omni-Max is for those who are ready to take on the trail.

#### UPPER

010 • BLACK, GRAPHITE C/O

Mesh upper with synthetic and leather overlays/ underlays for added durability and support to keep kids going on any adventure.

2062241 Youth 4.5, 1 - 7, Full Sizes Only

#### MIDSOLE

return.

OUTSOLE

for long lasting comfort.

Omni-Max<sup>™</sup> system: Using a TECHLITE<sup>™</sup> midsole, a specially designed heel and midfoot aids in creating a stable platform.

TECHLITE<sup>™</sup> lightweight midsole for long lasting comfort, superior cushioning, and high energy

Omni-GRIP<sup>™</sup> non-marking traction rubber.

OMNI-MAX

TECHLITE<sup>™</sup> Eco insole using 20% recycled content

Deflection domes in the forefoot and heel reduce load impact for better comfort and rebound. Flex grooves in the forefoot provide flexibility and better push off.

# OUTSOLE

Omni-GRIP<sup>™</sup> non-marking traction rubber.

5.8 oz. / 165.4 g

7.3 oz. / 208 g

TECHLITE





010 • BLACK, PURE SILVER C/O

# YOUTH DRAINMAKER<sup>™</sup> XTR

The DRAINMAKER XTR is a water performance shoe that's lightweight & quick drying. It has superior water venting and rubber lugs that are micro-siped for surefooted traction.

#### UPPER

Lightweight, breathable, and quick dry mesh upper.

Webbings in mid foot for secure lockdown. Bungee lace system for easy on and off.

#### MIDSOLE

Omni-GRIP<sup>™</sup> LT is our newest innovation to deliver incredible comfort to your outdoor adventure. Omni-GRIP<sup>™</sup> LT is a combination of step in comfort and reduced weight.

2062261 Youth 4.5, 1 - 7, Full Sizes Only

Multiple drainage ports that flow from inside the shoe to the outside for superior drainage.

#### OUTSOLE

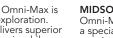
Molded rubber pods in high abrasion zones combined with ground contact EVA gives you the perfect blend of durability, reduced weight and comfort.

Omni-GRIP<sup>™</sup> LT is our newest outsole technology where we deliver performance traction minus the weight of traditional rubber soles.

Saves over 50 % of the weight of traditional rubber while delivering incredible traction for every step you take.

6.1 oz. / 174.9 g





433 • MOUNTAIN BLUE, RIPPLE





SRANITE PURPLE, PAISLEY PURPLE YOUTH TECHSUN<sup>™</sup> WAVE

A ventilated closed toe sandal perfect for school or summer camp.

# UPPER

Combination mesh and leather. Hook and loop closure system.

1767561Youth 4.5, 1 - 7, Full Sizes Only1767562Children's 12.5, 8 - 13, Full Sizes Only

MIDSOLE Cupsole construction. OUTSOLE

Omni-GRIP<sup>™</sup> non-marking traction rubber.

7.4 oz. / 210.6 g









010 ● BLACK, COLUMBIA GREY C/O

426 ● STORMY BLUE, MOUNTAIN RED C/O

MIDSOLE Cupsole construction.

OUTSOLE Omni-GRIP™ non-marking traction rubber.

5.6 oz. / 165 g

# YOUTH TECHSUN<sup>™</sup> VENT

Hook and loop closure system.

Lightweight and comfortable adjustable 2-strap water sandal.

**UPPER** Quick drying synthetic leather.

 1594631
 Youth 4.5, 1 - 7, Full Sizes Only

 1594632
 Children's 12.5, 8 - 13, Full Sizes Only

# NOTES

# SUSTAINING ACTIVE LIFESTYLES

At Columbia, we invest in initiatives that have a positive impact on the people we reach, the places we touch and the products we make.

# EMPOWERING PEOPLE

# SUPPORTING OUTDOOR PARTICIPATION, ACCESS, AND STEWARDSHIP

We work with a diverse group of partners to create opportunities for all people to get outside and enjoy the outdoors. Key initiatives include National Park Foundation's Open Outdoors for Kids program, our Collegiate Outdoor Recreation Program, Greening Youth Foundation's Historically Black Colleges and Universities Internship program, and the Venture Out Project.

# SOCIAL RESPONSIBILITY IN OUR SUPPLY CHAIN

We are committed to promoting a safe, fair, and ethical working environment for the people who make our products. To assess our manufacturing partners' compliance with our Standards of Manufacturing Practices (SMP) (our Supplier Code of Conduct) and local labor laws, our internal Corporate Responsibility (CR) specialists perform unannounced audits, as well as use performance data from leading industry assessments, including the International Labour Organization's Better Work Program. Remediation and training are focused on specific areas for improvement, with scorecards reflecting overall performance, management systems, long-term change and commitment to worker well-being.

# EMPOWERING PEOPLE IN OUR SUPPLY CHAIN

We support people working in our supply chain by investing in their wellbeing through programs such as HERproject. HERproject empowers women working in global supply chains by delivering workplace training on improving health (HERhealth), financial inclusion (HERfinance), and promoting gender equality (HERrespect) through a peer-to-peer methodology, encouraging participants to build and share new skills with their communities. In 2019, we made a public commitment through the United Nations Foundation to scale women's health and wellbeing programs in our supply chain to impact the lives of 150,000 workers by the end of 2025.

# IMPROVING WATER ACCESSIBILITY

We partner with the Planet Water Foundation to help bring clean water to communities within our supply chain. Since 2016, we have built 26 AquaTower water filtration systems in five countries. Through our ongoing partnership with Planet Water Foundation, we have set a new goal to provide access to clean drinking water to 100,000 people by 2028.

# INSPIRING EMPLOYEES AND POSITIVELY IMPACTING COMMUNITIES

We support our employees, customers, and communities around the world through a variety of volunteer initiatives and donations. All eligible employees have 16 paid hours per year for volunteer activities. Additionally, our corporate matching program allows eligible employees to double their monetary donations to charitable causes up to \$1000 per employee per year.

We also have seven Employee Resource Networks (ERN) to empower our employees to address diversity, equity, and inclusion issues important to our company. ERNs include:

- Women's Leadership Initiative
- Pride
- Black Employee Network
   + Friends
- Vamos Unidos
- Coalition of Asian and Pacific Islander Employees
  Veterans Employee
- Resource Group
- Our Trail

# SUSTAINING PLACES


# CONSERVATION PARTNERS

We are working with Conservation International and the Ocean Conservancy to forward resource preservation and environmental conservation globally.

# SUSTAINABLE MANUFACTURING

Our Sustainable Manufacturing Program focuses on monitoring and improving the environmental performance of supply chain manufacturing partners. We use the Higg FEM (Facility Environmental Module), managed by the Sustainable Apparel Coalition, and our Climate Progress Reporting Tool (CPRT) to assess environmental performance in our supply chain. With the CPRT, and in collaboration with our manufacturing partners, we continue to gain greater accuracy in measuring our emissions and other environmental impacts to drive impact.

Manufacturing Climate Target: To reduce Scope 3 emissions, in 2020, we set our first manufacturing climate target of a 30% reduction in manufacturing emissions by 2030 from a 2019 baseline. We actively participate in the Carbon Leadership Project, convened by the Apparel Impact Institute and Reset Carbon, to pilot and explore innovative solutions with brands and manufacturing partners to reduce emissions across the textile industry and share best practices.



# POWERING OUR BUSINESS AND PRODUCTS WITH CLEAN ENERGY

We use energy efficiency measures and renewable energy to reduce our carbon footprint.

- A 100 KW grid-tied solar electric system consisting of 570 photovoltaic (PV) panels is installed on the roof of our Headquarters building.
- Our Portland and Seattle retail stores are LEED certified and our global facilities follow green office best practices.

# LEATHER WORKING GROUP MEMBER

Columbia Sportswear Company is committed to supporting responsible leather manufacturing across the globe and that is why we are proud members of the Leather Working Group (LWG).

# CHEMICALS MANAGEMENT POLICY

Chemicals are used throughout our high-performance product creation process. It is a complex area of great opportunity. Our Chemicals Management Policy guides our supply chain partners towards industry best practices that support global chemical compliance, and the reduction of impacts on workers and the environment.

# PRODUCT COMPLIANCE

We strive to make products that are safe for all who come into contact with them; workers who make them, consumers who use them, and the environment. We abide by global product safety regulations and maintain a Restricted Substances List (RSL). Our RSL is based on the bluesign® RSL. It goes beyond basic regulatory compliance with global standards and laws and includes a testing program to confirm our products meeting our RSL and all applicable standards and laws.

# INNOVATING PRODUCTS

# PREFERRED MATERIALS

We work to reduce our environmental impact from material inputs by increasing the use of materials with preferred attributes (e.g. recycled content, organic content, waterless dye, etc.) in our material portfolio. For example, we are reducing our water footprint by using materials dyed without water and working with manufacturing partners to clean and recycle water. We are also increasing the amount of recycled content in our material portfolio and in our packaging materials to avoid emissions produced in the manufacturing of new materials, and to keep materials in use longer through recycling.



Since Fall 2016, all of our down is independently certified to The Responsible Down Standard (RDS) by Control Union (License Number: CU 848416). The RDS requires animal welfare practices to be in place at the duck and goose farms in the down and feather supply chain. Products certified to the RDS contain down or feathers from farms certified to animal welfare requirements. The purchase of RDS certified products demonstrates demand for better animal welfare practices in the down and feather supply chain.

To learn more, visit our website: www.columbia.com/corporate-responsibility

# **MEN'S HALF SIZES**

U.S.	7	7.5	8	8.5	9	9.5	10	10.5	11	11.5	12	13	14	15	16	17
UK	6	6.5	7	7.5	8	8.5	9	9.5	10	10.5	11	12	13	14	15	16
EUR	40	40.5	41	41.5	42	42.5	43	43.5	44	44.5	45	46	47	48	49	50
СМ	25	25.5	26	26.5	27	27.5	28	28.5	29	29.5	30	31	32	33	34	35

#### **MEN'S WHOLE SIZES**

U.S.	7	8	9	10	11	12	13	14	15	16	17
UK	6	7	8	9	10	11	12	13	14	15	16
EUR	40	41	42	43	44	45	46	47	48	49	50
СМ	25	26	27	28	29	30	31	32	33	34	35

# WOMEN'S HALF SIZES

U.S.	5	5.5	6	6.5	7	7.5	8	8.5	9	9.5	10	10.5	11	12
UK	3	3.5	4	4.5	5	5.5	6	6.5	7	7.5	8	8.5	9	10
EUR	36	36.5	37	37.5	38	38.5	39	39.5	40	40.5	41	41.5	42	43
СМ	22	22.5	23	23.5	24	24.5	25	25.5	26	26.5	27	27.5	28	29

# WOMEN'S WHOLE SIZES

U.S.	5	6	7	8	9	10	11	12
UK	3	4	5	6	7	8	9	10
EUR	36	37	38	39	40	41	42	43
CM	22	23	24	25	26	27	28	29

# YOUTH SIZING

	U.S.	1	2	3	4	5	6	7	
	UK	13	1	2	3	4	5	6	
1	EUR	32	33	34	35	37	38	39	
	СМ	19	20	21	22	23	24	25	

# CHILDREN'S SIZING

U.S.	8	9	10	11	12	13	
UK	7	8	9	10	11	12	
EUR	25	26	27	28	29	31	
СМ	13	14	15	16	17	18	

# TODDLER'S SIZING

U.S.	4	5	6	7	
UK	3	4	5	6	
 EUR	21	22	23	24	
СМ	9	10	11	12	

# WOMEN'S

#### ADAPT TRAX<sup>™</sup>

	000
2103771	Konos TRS OutDry Mid2
2101081	Konos TRS OutDry2
2081121	Konos TRS
2100111	Facet 75 Mid OutDry3
2100121	Facet 75 OutDry
2130711	Escape Thrive Titanium Mid OutDry4
2130731	Escape Thrive Titanium
2100201	Peakfreak Hera Mid OutDry5
2100191	Peakfreak Hera OutDry
2108431	Peakfreak Rush OutDry
2107671	Hatana Max OutDry6
1982331	Hatana Breathe
2108351	Konos Rush
2109421	Voyager FLX PCT10
2109411	Voyager FLX
2062681	Montrail Trinity AG II11
2027141	Montrail Trinity MX

#### NAVIC FIT SYSTEM<sup>™</sup>

2103771	Konos TRS OutDry Mid2
2101081	Konos TRS OutDry2
2081121	Konos TRS2
2100111	Facet 75 Mid OutDry3
2100121	Facet 75 OutDry
2130711	Escape Thrive Titanium Mid OutDry 4
2130731	Escape Thrive Titanium4
2079151	Geoterra OutDry5
2100201	Peakfreak Hera Mid OutDry5
2100191	Peakfreak Hera OutDry
2108431	Peakfreak Rush OutDry
2107671	Hatana Max OutDry6
1982331	Hatana Breathe
2108351	Konos Rush
2062681	Montrail Trinity AG II11
2027141	Montrail Trinity MX
2079421	Castback TC PFG16
2062701	Castback PFG16

### OMNI-GRIP<sup>™</sup>

2062521	Drainmaker XTR12
2115261	Terrastride ARO
2115091	Terrastride SLC13
2108831	Peakfreak Roam Sandal14
2108841	Peakfreak Roam Slide
2062571	Creeksider15
2027281	Thrive Revive15
2068391	Ramble Flip
2062741	Boatside PFG16

#### OMNI-MAX<sup>™</sup>

2103771	Kanaa TDC OutDay Mid
	Konos TRS OutDry Mid2
2101081	Konos TRS OutDry2
2081121	Konos TRS2
2062881	Novo Trail
2077371	Vertisol Trail
2130711	Escape Thrive Titanium Mid OutDry 4
2130731	Escape Thrive Titanium4
2108431	Peakfreak Rush OutDry
2108401	Peakfreak Roam Waterproof
2125531	Newton Wander7
2125521	Newton Wander LTR
2115101	Terrastride CRZ
2062531	Bethany13
2108811	Bethany CRZ
2121311	Konos Hiker 2-Strap14
2126911	Konos Globetrot
2079421	Castback TC PFG16
2062701	Castback PFG

#### OMNI-SHIELD<sup>™</sup>

OMNI-TECH <sup>™</sup>						
2103001	Landroamer Trailrider14					
2062531	Bethany					
2109421	Voyager FLX PCT10					
2062881	Novo Trail					

# 

# OUTDRY™

2103771	Konos TRS OutDry Mid2
2101081	Konos TRS OutDry2
2100111	Facet 75 Mid OutDry3
2100121	Facet 75 OutDry4
2130711	Escape Thrive Titanium Mid OutDry 4
2079151	Geoterra OutDry5
2100201	Peakfreak Hera Mid OutDry5
2100191	Peakfreak Hera OutDry
2108431	Peakfreak Rush OutDry
2107671	Hatana Max OutDry6

#### **TECHLITE LIVE™**

2103001 Landroamer Trailrider .....14

#### TECHLITE+<sup>™</sup>

2103771	Konos TRS OutDry Mid2
2101081	Konos TRS OutDry2
2081121	Konos TRS2
2130711	Escape Thrive Titanium Mid OutDry 4
2130731	Escape Thrive Titanium
2100201	Peakfreak Hera Mid OutDry5
2100191	Peakfreak Hera OutDry
2108431	Peakfreak Rush OutDry
2107671	Hatana Max OutDry6
1982331	Hatana Breathe
2108351	Konos Rush
2109421	Voyager FLX PCT10
2109411	Voyager FLX
2062681	Montrail Trinity AG II
2115101	Terrastride CRZ
2079421	Castback TC PFG16

## TECHLITE™

2062881	Novo Trail
2077371	Vertisol Trail
2108401	Peakfreak Roam Waterproof
2125531	Newton Wander
2125521	Newton Wander LTR
2099861	Crestwood Mid Waterproof
2099881	Crestwood Waterproof8
1781141	Crestwood8
2078561	Strata Trail Mid WP
2078551	Strata Trail Low WP
2101361	Strata Trail Low
2077801	Transverse Hike Waterproof
2062531	Bethany
2108811	Bethany CRZ
2121311	Konos Hiker 2-Strap14
2126911	Konos Globetrot
2062701	Castback PFG

#### TECHLITE<sup>™</sup> PLUSH

2100111	Facet 75 Mid OutDry3
2100121	Facet 75 OutDry
2027141	Montrail Trinity MX

# **VIBRAM**®

2079151	Geoterra OutDry	γ5	)

#### WIDE

WIDE	
2077372	Vertisol Trail
2062882	Novo Trail
2108432	Peakfreak Rush OutDry
2125522	Newton Wander LTR
2125532	Newton Wander
1781142	Crestwood8
2099882	Crestwood Waterproof
2099862	Crestwood Mid Waterproof
2101362	Strata Trail Low
2078552	Strata Trail Low WP
2078562	Strata Trail Mid WP
2077802	Transverse Hike Waterproof
2062532	Bethany
2062742	Boatside PFG16
2062702	Castback PFG

# **MEN'S**

ADAPT TRAX <sup>™</sup>		
2103761	Konos TRS OutDry Mid17	
2099811	Konos TRS OutDry17	
2079321	Konos TRS17	
2099731	Facet 75 Mid OutDry18	
2099721	Facet 75 OutDry	
2130691	Escape Thrive Titanium Mid OutDry19	
2130721	Escape Thrive Titanium	
2100691	Peakfreak II Mid OutDry	
2100711	Peakfreak II OutDry20	
2108291	Peakfreak Rush OutDry	
2107661	Hatana Max OutDry21	
1982291	Hatana Breathe	
2108321	Konos Rush	
2109401	Voyager FLX PCT26	
2109391	Voyager FLX	
2062671	Montrail Trinity AG II	
2027131	Montrail Trinity MX	
2078951	Portlander	

#### NAVIC FIT SYSTEM<sup>™</sup>

2103761	Konos TRS OutDry Mid
2099811	Konos TRS OutDry17
2079321	Konos TRS
2099731	Facet 75 Mid OutDry18
2099721	Facet 75 OutDry
2130691	Escape Thrive Titanium Mid OutDry 19
2130721	Escape Thrive Titanium
2079121	Geoterra OutDry20
2100691	Peakfreak II Mid OutDry20
2100711	Peakfreak II OutDry20
2100712	Peakfreak II OutDry20
2108291	Peakfreak Rush OutDry
2107661	Hatana Max OutDry21
1982291	Hatana Breathe
2108321	Konos Rush
2062671	Montrail Trinity AG II
2027131	Montrail Trinity MX
2079411	Castback TC PFG33
2063101	Castback PFG
OMNI-GI	RIP™
2063431	Drainmaker XTR27
2115301	Terrastride ARO
2115071	Terrastride SLC
2108771	Peakfreak Roam Sandal
2108781	Peakfreak Roam Slide
2063451	Creeksider
2027291	Thrive Revive
2068361	Ramble Flip32
2108491	Bahama X Relaxed33
2063071	Boatside Relaxed PFG
2077331	Boatside PFG34
OMNI-M	
2103761	Konos TRS OutDry Mid17
2099811	Konos TRS OutDry17
2079321	Konos TRS17
2063471	Konos Low
2062921	Vertisol Trail
2130691	Escape Thrive Titanium Mid OutDry 19
2130721	Escape Thrive Titanium
2108291	Peakfreak Rush OutDry
2108301	Peakfreak Roam Waterproof
2109441	Newton Wander
2126851	Newton Wander LTR

2108791	Benson CRZ	28
2121571	Konos Hiker 3-Strap	30
2121561	Konos Hiker 2-Strap	31
2126931	Konos Globetrot	31
2079411	Castback TC PFG	33
2063101	Castback PFG	33

#### OMNI-SHIELD<sup>™</sup>

2063471	Konos Low18
2109401	Voyager FLX PCT26
2077141	Benson
2079061	Landroamer Trailrider

# OMNI-SHIELD<sup>™</sup> BLOOD N GUTS

2063101	Castback PFG
2079411	Castback TC PFG33
2108491	Bahama X Relaxed

#### OMNI-TECH<sup>™</sup>

2108301	Peakfreak Roam Waterproof
2109441	Newton Wander
2126851	Newton Wander LTR
2100641	Crestwood Mid Waterproof
2100651	Crestwood Waterproof
2076861	Strata Trail Mid WP
2076891	Strata Trail Low WP
2067401	Transverse Hike Waterproof
2099751	Firecamp III Waterproof25
2100911	Landroamer Explorer WP
2078951	Portlander
2100881	Fairbanks Mid

#### OUTDRY™

2103761 Konos TRS OutDry Mid1	/
2099811 Konos TRS OutDry1	7
2099731 Facet 75 Mid OutDry1	8
2099721 Facet 75 OutDry1	9
2130691 Escape Thrive Titanium Mid OutDry 1	9
2079121 Geoterra OutDry	20
2100691 Peakfreak II Mid OutDry	20
2100711 Peakfreak II OutDry	20
2108291 Peakfreak Rush OutDry	21
2107661 Hatana Max OutDry	21

# TECHLITE LIVE<sup>™</sup>

2100911	Landroamer Explorer WP
2077391	Landroamer Scout Nb
2079061	Landroamer Trailrider

#### TECHLITE+<sup>™</sup>

IECHLIII	+
2103761	Konos TRS OutDry Mid17
2099811	Konos TRS OutDry17
2079321	Konos TRS
2130691	Escape Thrive Titanium Mid OutDry 19
2130721	Escape Thrive Titanium
2100691	Peakfreak II Mid OutDry20
2100711	Peakfreak II OutDry
2108291	Peakfreak Rush OutDry
2107661	Hatana Max OutDry21
1982291	Hatana Breathe
2108321	Konos Rush
2109401	Voyager FLX PCT26
2109391	Voyager FLX
2062671	Montrail Trinity AG II
2115081	Terrastride CRZ
2079411	Castback TC PFG33

#### TECHLITE™

2063471	Konos Low
2062921	Vertisol Trail
2108301	Peakfreak Roam Waterproof
2109441	Newton Wander
2126851	Newton Wander LTR
2100641	Crestwood Mid Waterproof
2100651	Crestwood Waterproof
1781181	Crestwood23
2076861	Strata Trail Mid WP
2076891	Strata Trail Low WP
2101351	Strata Trail Low
2067401	Transverse Hike Waterproof25
2099751	Firecamp III Waterproof25
1826981	Firecamp Remesh
2077141	Benson
2108791	Benson CRZ28
2078951	Portlander
2100881	Fairbanks Mid
1826371	Fairbanks Low
2121571	Konos Hiker 3-Strap
2121561	Konos Hiker 2-Strap
2126931	Konos Globetrot
2063101	Castback PFG

#### TECHLITE<sup>™</sup> PLUSH

2099731	Facet 75 Mid OutDry1	8
2099721	Facet 75 OutDry	9
2027131	Montrail Trinity MX	26

#### **VIBRAM®**

2079121	Geoterra	OutDry.			
---------	----------	---------	--	--	--

#### WIDE

2062922	Vertisol Trail
2063472	Konos Low
2100712	Peakfreak II OutDry20
2100692	Peakfreak II Mid OutDry20
2108292	Peakfreak Rush OutDry
2126852	Newton Wander LTR
2109442	Newton Wander
1781182	Crestwood23
2100652	Crestwood Waterproof
2100642	Crestwood Mid Waterproof
2101352	Strata Trail Low
2076892	Strata Trail Low WP
2076862	Strata Trail Mid WP
2067402	Transverse Hike Waterproof25
2077142	Benson
2108492	Bahama X Relaxed33
2063102	Castback PFG
2077332	Boatside PFG
2063072	Boatside Relaxed PFG34

# YOUTH

## OMNI-GRIP<sup>™</sup>

2062261	Youth Drainmaker XTR	. 35		
OMNI-MAX™				
2062241	Youth Konos Low	35		

2062241	Youth Konos Low	 5

# TECHLITE™

2108271	Youth Peakfreak Rush Waterproof
2062241	Youth Konos Low35

### WATERPROOF

2108271	Youth Peakfreak Rush V	Vaterproof
---------	------------------------	------------

2115081 Terrastride CRZ ......27

# STYLE NAME INDEX

Bahama X Relaxed	
Benson CRZ	
Benson         .2           Bethany CRZ         .1	
Bethany	
Boatside PFG	
Boatside Relaxed PFG	
Castback PFG	3
Castback TC PFG16, 3	
Creeksider	2
Crestwood8, 2	
Crestwood Mid Waterproof8, 2	
Crestwood Waterproof	3
Drainmaker XTR	7
Escape Thrive Titanium4, 1	9
Escape Thrive Titanium Mid Outdry	9
Facet 75 Mid Outdry	8
Facet 75 Outdry	
Fairbanks Low	
Fairbanks Mid	
Firecamp III Waterproof	
Firecamp Remesh	5
Geoterra Outdry5, 2	0
Hatana Breathe	2
Hatana Max Outdry	1
Konos Globetrot	
Konos Hiker 2-Strap14, 3	
Konos Hiker 3-Strap3	
Konos Low	
Konos Rush	
Konos TRS	
Konos TRS Outdry	
Konos TRS Outdry Mid	
	0
Landroamer Explorer WP	
Landroamer Trailrider	
Montrail Trinity AG II	6
Montrail Trinity MX	
Neuter Warden	2
Newton Wander	
Novo Trail	
Peakfreak Roam Sandal14, 3	
Peakfreak Roam Slide	
Peakfreak Roam Waterproof	
Peakfreak Hera Mid Outdry	
Peakfreak Hera Outdry	
Peakfreak II Mid Outdry	
Peakfreak II Outdry	
Portlander	
Ramble Flip15, 3	2
Strata Trail Low	4
Strata Trail Low WP	
Strata Trail Mid WP	

Terrastride ARO         12, 27           Terrastride CRZ         12, 27           Terrastride SLC         13, 28           Thrive Revive.         15, 32           Transverse Hike Waterproof         10, 25
Vertisol Trail
Youth Drainmaker XTR.35Youth Konos Low.35Youth Peakfreak Rush Waterproof.35Youth Techsun Vent.36Youth Techsun Wave.36

# **STYLE NUMBER INDEX**

1594631	2079411 33	21255317
1594632 36	2079421 16	21255327
1374032	20811212	2126851
1767561	2099721 19	2126852 22
1767562	2099731 18	212691114
17811418	2099751 25	2126931
17811428	209981117	2130691 19
1781181 23	20998618	21307114
1781182 23	20998628	2130721 19
	20998818	21307314
1826371 30	20998828	
1826981 25		
	21001113	
1982291 22	2100121	
19823317	21001915	
	21002015	
2027131 26	210064123	
2027141 11	2100642 23	
2027281 15	2100651 23	
2027291 32	2100652 23	
2062241 35	2100691 20	
2062261 35	2100692 20	
2062521 12	2100711 20	
2062531 13	2100712 20	
2062532 13	2100881 30	
2062571 15	2100911 29	
2062671 26	21010812	
2062681 11	2101351 24	
2062701 16	2101352 24	
206270216	21013619	
2062741 16	21013629	
2062742 16	210300114	
2062881	2103761 17	
2062882	21037712	
2062921 18	2107661	
2062922 18	21076716	
2063071 34	2108271 35	
2063072 34	2108291 21	
2063101 33		
	2108292	
2063102 33	2108301	
206343127	2108321 25	
2063451 32	2108351 10	
2063471 18	21084016	
2063472 18	21084316	
2067401 25	21084326	
2067402 25	2108491 33	
2068361 32	2108492 33	
2068391 15	2108771 31	
2076861 24	2108781 31	
2076862 24	2108791 28	
2076891 24	2108811 13	
2076892 24	210883114	
2077141 28	2108841 15	
2077142 28	2109391 26	
2077331 34	2109401	
2077332 34	2109411 11	
20773713	2109421 10	
2077372	2109441 22	
2077391 29	2109442 22	
2077801 10	2107442	
2077802 10	2115081 27	
20785519	2115091 13	
20785529	2115101 12	
20785619	2115261 12	
20785629	2115301 27	
2078951 30	212131114	
2079061 29	2121561 31	
2079121 20	2121571 30	
20791515	21255217	
2079321 17	21255227	



14375 NW Science Park Drive Portland, OR 97229-5418 503.985.4000 Fax 503.985.5800 Customer Service 1.800.547.8066

COLUMBIA.COM

We warrant certain products to end-use consumers as described in our Limited Warranty, available at www.columbia.com or by request. By placing an order with us or accepting our products, you agree to make copies of our Limited Warranty available to consumers prior to sale as required by law.

©2024 Columbia Sportswear Company All rights reserved / ST1606916